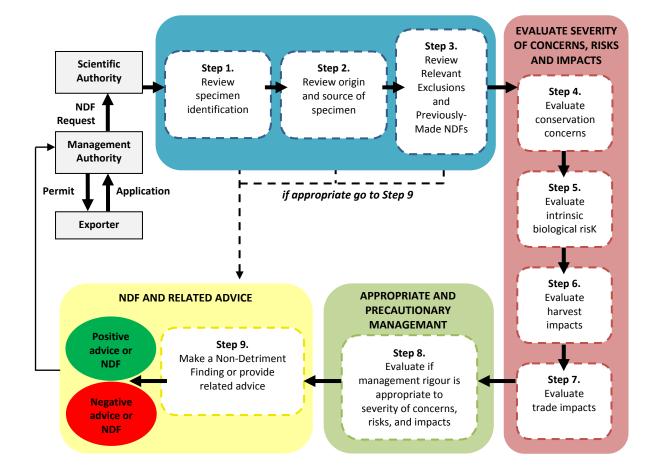
# D.J. Leaman and T.E.E. Oldfield

# CITES Non-detriment Findings Guidance for Perennial Plants

# A nine-step process to support CITES Scientific Authorities making science-based non-detriment findings (NDFs) for species listed in CITES Appendix II



Version 1.0



# **BfN-Skripten 358**

2014

# CITES Non-detriment Findings Guidance for Perennial Plants

# A nine-step process to support CITES Scientific Authorities making science-based non-detriment findings (NDFs) for species listed in CITES Appendix II

Version 1.0

D.J. Leaman T.E.E. Oldfield







| Cover illustration:                            | Nine-step pathway for making Non-Detriment Findings for perennial plant species listed in CITES Appendix II                    |
|--|--|
| <b>Authors' addresses:</b><br>Dr. Danna Leaman | 98 Russell Avenue<br>Ottawa, Ontario, K1N 7X1<br>Canada<br>E-Mail: djl@green-world.org   |
| Thomasina Oldfield                             | TRAFFIC International<br>219a Huntingdon Road<br>Cambridge CB3 0DL<br>United Kingdom<br>E-Mail: thomasina.oldfield@traffic.org |
| Drainat Cumanyinan                             |  |

#### **Project Supervisor:**

Dr. Uwe Schippmann Division II 1.2 "Plant Conservation"

This project was funded by the German Ministry of Environment, Nature Conservation and Nuclear Safety as Research & Development Project no. FKZ 3511860800.

This publication is included in the literature database "DNL-online" (www.dnl-online.de)

BfN-Skripten are not available in book trade but can be downloaded in a pdf version from the internet at: http://www.bfn.de/0502\_skripten.html

Publisher: Bundesamt für Naturschutz (BfN) Federal Agency for Nature Conservation Konstantinstrasse 110 53179 Bonn, Germany URL: http://www.bfn.de

All rights reserved by BfN

The publisher takes no guarantee for correctness, details and completeness of statements and views in this report as well as no guarantee for respecting private rights of third parties.

Views expressed in the papers published in this issue of BfN-Skripten are those of the authors and do not necessarily represent those of the publisher.

No part of the material protected by this copyright notice may be reproduced or utilized in any form or by any means, electronic or mechanical, including photocopying, recording or by any information storage and retrieval system without written permission from the copyright owner.

Printed by the printing office of the Federal Ministry of Environment, Nature Conservation and Nuclear Safety.

Printed on 100% recycled paper.

ISBN 978-3-89624-093-4

Bonn, Germany 2014

# **Table of Contents**

| Making NDFs for perennial plants: A nine-step process                | 7  |
|--|----|
| Non-Detriment Findings in the CITES Context                          | 7  |
| Why is guidance for Non-Detriment Findings needed?                   |    |
| Using this NDF Guidance  | 9  |
| Step 1 Review specimen identification                                | 11 |
| Rationale: why is this step important?                               | 11 |
| Key questions and decision path for Step 1:                          | 12 |
| Review specimen identification                                       | 12 |
| Guidance for Step 1  |    |
| Useful sources and examples of recommended information quality       | 13 |
| Step 2 Review compliance with requirements                           | 14 |
| For artificial propagation   | 14 |
| Rationale: why is this step important?                               |    |
| Key questions and decision path for Step 2:                          | 15 |
| Review compliance with artificial propagation requirements           |    |
| Guidance for Step 2  |    |
| Useful sources and examples of recommended information               | 17 |
| Step 3 Review relevant exclusions and previously-made NDFs           | 18 |
| Rationale: why is this step important?                               | 18 |
| Key questions and decision path for Step 3:                          | 19 |
| Review relevant exclusions and previously-made NDFs                  |    |
| Guidance for Step 3  |    |
| Useful sources and examples of recommended information               | 21 |
| Step 4 Evaluate conservation concern                                 | 22 |
| Rationale: why is this step important?                               | 22 |
| Key questions and decision path for Step 4:                          | 23 |
| Evaluate conservation concern  | 23 |
| Guidance for Step 4  |    |
| Useful sources and examples of recommended information               |    |
| Factors to consider: conservation concerns                           | 26 |
| Step 5 Evaluate potential intrinsic biological risks of wild harvest | 28 |
| Rationale: why is this step important?                               | 28 |
| Key questions and decision path for Step 5:                          | 29 |
| Evaluate potential intrinsic biological risk of wild harvest         | 29 |
| Guidance for Step 5  |    |
| Useful sources and examples of recommended information quality       |    |
| Factors to consider: intrinsic biological risk of wild harvest       | 31 |

| Step 6 Evaluate Impacts of Wild Harvest   |
|---|
| Rationale: why is this step important?  |
| Key questions and decision path for Step 6:   |
| Evaluate impacts of wild harvest  |
| Guidance for Step 6   |
| Useful sources and examples of recommended information quality  |
| Factors to consider: impacts of wild harvest  |
| Step 7 Evaluate impacts of trade  |
| Rationale: why is this step important? 41   |
| Key questions and decision path for Step 7: 42  |
| Evaluate impacts of trade 42  |
| Guidance for Step 7 42  |
| Useful sources and examples of recommended information quality  |
| Factors to consider: impacts of trade 44  |
| Step 8 Evaluate appropriate rigour of existing management measures  |
|   |
| Rationale: why is this step important? 46   |
| Rationale: why is this step important?  |
|   |
| Key questions and decision path for Step 8: 47  |
| Key questions and decision path for Step 8:   |
| Key questions and decision path for Step 8:   |
| Key questions and decision path for Step 8:47Evaluate appropriate rigour of existing management measures.47Guidance for Step 8.47Useful sources and examples of recommended information quality.49  |
| Key questions and decision path for Step 8:47Evaluate appropriate rigour of existing management measures.47Guidance for Step 8.47Useful sources and examples of recommended information quality.49Factors to consider:existing management measures.50   |
| Key questions and decision path for Step 8:47Evaluate appropriate rigour of existing management measures.47Guidance for Step 847Useful sources and examples of recommended information quality49Factors to consider: existing management measures.50Step 9 Non-Detriment Finding and related advice54   |
| Key questions and decision path for Step 8:47Evaluate appropriate rigour of existing management measures.47Guidance for Step 8.47Useful sources and examples of recommended information quality.49Factors to consider: existing management measures.50Step 9 Non-Detriment Finding and related advice54Rationale: why is this step important?54                       |
| Key questions and decision path for Step 8:47Evaluate appropriate rigour of existing management measures.47Guidance for Step 8.47Useful sources and examples of recommended information quality49Factors to consider: existing management measures.50Step 9 Non-Detriment Finding and related advice54Rationale: why is this step important?54Decisions for Step 9.55 |

| 50 |
|----|
| 5  |

# Acknowledgments

We are deeply grateful to the Federal Agency for Nature Conservation (BfN) for funding this project. We especially thank Uwe Schippmann for his support, belief, expertise and determination to move this work forward. We thank Volker Homes, Diana Michalski and Vera Weissmann from WWF-Germany for their management of this project.

This project would not have been possible without the important body of work that has come before it and upon which much of our work is based, and so we are thankful to the many authors and organisations who have dedicated so much time and effort. A special thanks to the Mexican Management Authority for driving the process of developing guidance on NDFs forward, particularly through the International Experts meeting in Cancun in 2008. We are extremely grateful to the participants of that workshop for the great strides forward they made, especially in developing taxon-specific guidance, on which much of this work is founded.

We thank those that participated in our initial meeting in Mexico City in early 2012; Hesiquio Benitez Diaz, Alejandra García Naranjo, Uwe Schippmann, Patricia Ford, Noel McGough, Adrianne Sinclair, David Newton, Paola Mosig Reidl and Adrian Reuter. The continued input from all throughout the project, particularly the detailed reviews and in depth comments, has helped strengthen and improve the final output. A heartfelt thanks to their respective organisations in allowing them the time to devote their expertise. Many thanks to the team efforts of Environment Canada for their reviews of versions of the guidance, particularly to Gina Schalk.

We thank the CITES Management Authority of Viet Nam for hosting the workshop in October 2012 including the Director Do Quang Tung and we thank the attendees for their considerable efforts in improving this guidance process. We particularly thank Dr Nguyen Tien Hiep for his work in preparation of case studies and for his dynamic and engaging participation during the workshop. We thank Milena Sosa Schmidt from the CITES Secretariat and Noel McGough from the UK Scientific Authority for plants for their participation and invaluable input at that meeting. Naomi Doak and others in the TRAFFIC Viet Nam team (Dang Linh Huong, Nguyen Thi Mai, Nguyen Do Thu Minh and Brett Tolman) did a fantastic job of assisting the Viet Nam Management Authority in the preparation for and organization of the workshop.

Many thanks to Willow Outhwaite for her technical assistance and development of the graphics for this guidance, which have made the document much easier to follow. Finally, we express our sincere gratitude to a number of TRAFFIC colleagues for their help in reviewing and developing the guidance documents and their efforts and insights; Anastasiya Timoshyna, Steven Broad, Richard Thomas and Sabri Zain.

# MAKING NDFS FOR PERENNIAL PLANTS: A NINE-STEP PROCESS

# **Non-Detriment Findings in the CITES Context**

Ensuring trade is within sustainable limits is at the core of the Convention on International Trade in Endangered Species of Wild Fauna and Flora (CITES). According to the Convention, Parties shall allow trade in specimens of species included in Appendices II only if the Scientific Authority of the State of export has:

- a) Advised that "such export will not be detrimental to the survival of that species" (Article IV); and
- b) Determined that the export of specimens of any such species should be limited in order to maintain that species throughout its range at a level consistent with its role in the ecosystems in which it occurs and well above the level at which that species might become eligible for inclusion in Appendix I (Article IV).

Collectively these requirements are referred to as 'non-detriment findings' (NDFs). How NDFs are made is the responsibility of the Scientific Authority of each Party. The Conference of the Parties (CoP) have decided not to adopt specific technical criteria for how NDFs are undertaken, instead the CoP adopted non-binding general guidelines on making NDFs, outlined in Resolution Conf. 16.7 on Non-detriment findings<sup>1</sup> [http://www.cites.org/eng/res/16/16-07.php].

# Why Is Guidance for Non-Detriment Findings Needed?

Considerable efforts have been made by some Parties, IGOs, and the Secretariat over the years to develop general and taxon-specific guidance for making NDFs; in particular significant advances have been achieved for plant taxa.

Key milestones include:

- The publication (and supporting workshops) of the IUCN Species Survival Commission's *Guidance for CITES Scientific Authorities: Checklist to assist in making non-detriment findings for Appendix II exports*<sup>2</sup>;
- The *International Expert Workshop on CITES Non-Detriment Findings* (Cancun, Mexico, 17-22 November 2008<sup>3</sup>), in particular the development of guidance at the workshop for perennial plants combining the IUCN checklist with elements derived from the International Standard for sustainable Wild Collection of Medicinal and Aromatic Plants (ISSC-MAP, now included in the FairWild Standard version 2.0<sup>4</sup>).
- The CITES Virtual College module on making NDFs<sup>5</sup>.

<sup>&</sup>lt;sup>1</sup> Resolutions may be revised at each CoP (e.g. Rev CoP16), links to these on the CITES website are updated accordingly. All are up to date post CoP16.

<sup>&</sup>lt;sup>2</sup> http://data.iucn.org/themes/ssc/our\_work/wildlife\_trade/citescop13/CITES/guidance.htm#guide

<sup>&</sup>lt;sup>3</sup> http://www.conabio.gob.mx/institucion/cooperacion\_internacional/TallerNDF/taller\_ndf.html

<sup>&</sup>lt;sup>4</sup> http://www.fairwild.org/standard

<sup>&</sup>lt;sup>5</sup> https://eva.unia.es/cites/

The Guidance on CITES NDFs for Perennial Plants presented here in Version 1.0 is an output of the project "Development of Training Modules for CITES Non-Detriment Findings (NDF) for Plants", executed by TRAFFIC International on behalf of WWF Germany, with financial support from the German Federal Agency for Nature Conservation (BfN). This project aims to improve the guidance and training tools available to assist Scientific Authorities in making NDFs for perennial plants, based on existing work and significant recent advances in approach.

Additional outputs of this project, complementary to this Guidance document, include:

- Consolidated Worksheets and Draft Report Format (see Annex) and
- Concept for Training Modules for CITES Non-Detriment Findings for Perennial Plants.

This Guidance, designed to build on previous milestones, describes a nine-step process enabling Scientific Authorities to make NDFs that are science-based, using information with data quality appropriate to the severity of conservation concerns, intrinsic biological risks, harvest impacts, and trade impacts identified for the species concerned.

Much of the content of this Guidance is based on the working group reports and case studies resulting from the "International Expert Workshop on CITES Non-Detriment Findings" hosted by the Government of Mexico, Cancun, Mexico, 17-22 November 2008. A first draft of this Guidance, and many useful contributions to its content, resulted from a small "Expert meeting on development of guidance and training for CITES non-detriment findings (NDF) for plants" hosted by TRAFFIC in Mexico City, Mexico, 1-3 February 2012. A second draft was tested in an NDF training workshop in Hanoi, Viet Nam, in October 2012, hosted by the CITES Management Authority for Viet Nam. The current version of this guidance incorporates the results of the Vietnam workshop and further comments from the participants in the Mexico City expert meeting.

Further revisions will be made to the current version of the nine-step process based on outcomes from test implementation and comments from Parties, which we see as a guide that we hope Parties will use and adapt to suit their own needs.

Although this document is intended to guide a Scientific Authority towards a decision, ultimately it will be necessary for the Scientific Authority to weigh up the risks and evidence to make its final NDF decision. This will require individual (or group) judgments; this guidance is designed draw out the information relevant to informing the process that leads to that final decision.

OR

For more details on this Guidance, please contact:

Thomasina Oldfield TRAFFIC International 219a Huntingdon Road Cambridge CB3 0DL United Kingdom Thomasina.Oldfield@traffic.org Uwe Schippmann Federal Agency for Nature Conservation Konstantinstr. 110 D-53179 Bonn Germany Uwe.schippmann@bfn.de

# Using this NDF Guidance

This Guidance suggests **nine steps** that a Scientific Authority can take to make a science-based NDF. The overall process is shown in Figure 1.

- Steps 1-3 involve the evaluation of whether a detailed, science-based NDF is needed for the species and specimens concerned.
- Steps 4-7 involve the evaluation of conservation concerns, intrinsic biological risks, harvest impacts, and trade impacts relevant to the species concerned, and their severity.
- Step 8 involves the evaluation of whether the management measures in place are sufficiently rigorous to mitigate (reduce the severity of) the concerns, risks, and impacts identified.
- Step 9 involves the making of a NDF or other advice to the Management Authority based on the outcomes of Steps 1-8.

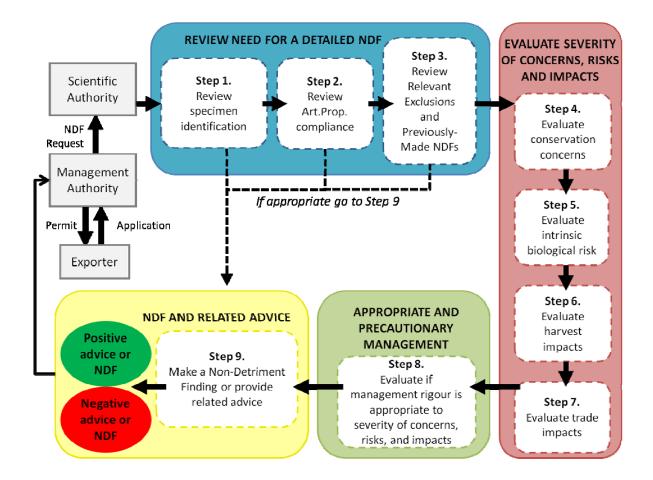
Each of the Guidance steps is comprised of the following components:

- "Rationale: Why is this Step Important?" summarizing the contribution of the guidance step to the overall NDF process
- A graphic presentation of the "Key Questions and Decision Pathway" for each step
- Guidance notes for each Key Question
- A description of the Endpoint for each step
- Useful sources and recommended information quality based on the severity of concerns, risks, and impacts identified in the previous steps
- (Steps 4-8 only) Tables of factors to consider in evaluating the severity of conservation concerns, intrinsic biological risks, harvest impacts, and trade impacts, and the level of rigour of management measures in place.

A set of Consolidated Worksheets is provided in the Annex to this report. These worksheets can be used to record the sources consulted, the information relevant to each of the steps, and outcome of the process. The Consolidated Worksheets may be used as a draft report format for the final NDF.

This Guidance and the associated Consolidated Worksheets can be used in various ways, including:

- Self-training for members of Scientific Authorities needing guidance on how to make NDFs and related decisions, as a complement to the NDF Module of the CITES Virtual College
- Support material for training workshops
- Structure for written NDF reports, where appropriate.



### Figure 1. Nine-Step Pathway for Making Non-Detriment Findings for Perennial Plant Species Listed in CITES Appendix II

# STEP 1 REVIEW SPECIMEN IDENTIFICATION

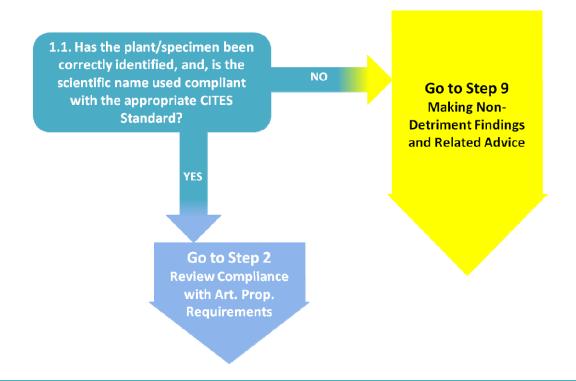
# Rationale: why is this step important?

Correct identification of specimens and agreement on taxonomic names for species in trade are essential to CITES implementation, and the making of NDFs. Plant species can be difficult to distinguish from others that look alike, whether the specimen is a whole plant, a plant part, or a derivative. Substitution of "look-alike specimens" of CITES-listed species is a challenge for the detection of illegal trade.

The classification and naming of species is a dynamic process that can lead to uncertainty and lack of consensus about specimen and species taxonomy, and can create confusion between current and out-dated information sources. Uncertainty about the identity and taxonomic status of the specimens entering trade can undermine the ability of Scientific Authorities to gather and evaluate information relevant to the species involved when undertaking a NDF. Therefore, these concerns need to be addressed in the process of making an NDF.

## Key Questions and Decision Path for Step 1:

### **Review Specimen Identification**



# **Guidance for Step 1**

**Key Question 1.1**. Is the Scientific Authority confident that the plant/specimen concerned has been correctly identified, and, is the scientific name used compliant with the appropriate CITES Standard?

### **Guidance notes:**

The Scientific Authorities do not normally see the specimens for which a permit is being sought, therefore a judgement on the correct identification of the species must be made on the basis of the information supplied on the permit.

Identification of the specimen(s) may be considered clear if the following conditions are met:

- a) The specimen(s) for export is/are identified on the permit application to the level of species, sub-species, or botanical variety as appropriate; AND
- b) The taxon named on the export permit application is in accordance with the nomenclature adopted by CITES (see the link to CITES Resolution 12.11 (*Rev. CoP16* http://www.cites.org/eng/res/12/12-11R16.php) under "Useful Sources and Examples of Recommended Information Quality").

The Scientific Authority may choose to correct a simple identification error or out-dated name where the correct name is obvious.

The Scientific Authority may refer concerns about taxonomic status of the specimen to the Nomenclature Specialist of the CITES Plants Committee (see the link to the Plants Committee Nomenclature Specialist under "Useful Sources and Examples of Recommended Information Quality"). It may be useful to check whether the specimen has been identified by an expert at this time or previously so that the specimens are highly likely to be those referred to on the permit application and if not request verification.

Without a clear taxonomic identification of the specimens involved, the Scientific Authority may be unable to confidently apply species-related information required to determine whether the proposed trade will not be detrimental to the survival of the species.

If "Yes" (conditions a and b are met OR the Scientific Authority has corrected a simple error or outdated name): record concerns resolved and information sources used in the **Worksheet for Step 1**.

If "No" (condition a and b are not met) the Scientific Authority may call upon the Management Authority to investigate a concern about the intentional or unintentional substitution of another species for the one named in the permit application, particularly in cases where look-alike species have significant levels of illegal trade. If the MA is unable to resolve these concerns then describe any concerns about species identification in the **Worksheet for Step 1**, and go to Step 9: Decision 9.1.

**Endpoint of Step 1:** The Scientific Authority identifies any concerns about the identification of the specimens in trade. Confidence in the identification of specimens ensures that species information can be applied confidently to the rest of the NDF process to determine whether the proposed trade will not be detrimental to the survival of the species.

### **Useful Sources and Examples of Recommended Information Quality**

### **Standard References adopted by CITES**

- CITES Species Database (http://www.cites.org/eng/resources/species.html)
- List of standard references adopted by the Conference of the Parties / Flora [Annex 2, *Res. Conf.* 12.11 (*Rev. CoP16* Standard nomenclature: http://www.cites.org/eng/res/12/12-11R16.php]
- Nomenclature specialist of the CITES Plants Committee (http://www.cites.org/eng/com/pc/member.php - currently Mr Noel McGough, n.mcgough@kew.org)

### References not adopted by CITES but which are useful guides

- World Checklist of Selected Plant Families (http://apps.kew.org/wcsp/home.do)
- Published national, regional, and global flora
- Identification guides and checklists reviewed by taxonomic experts
- Published papers or monographs reviewed by taxonomic experts
- Voucher specimens from the harvest site(s) specified in the application for export permit

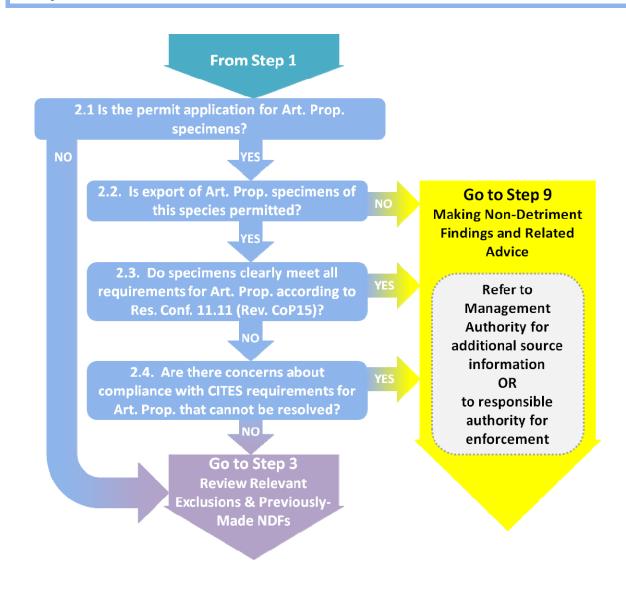
# STEP 2 REVIEW COMPLIANCE WITH REQUIREMENTS FOR ARTIFICIAL PROPAGATION

# Rationale: why is this step important?

International trade of specimens of plant species listed in CITES Appendix II that originate from artificial propagation sources does not require the Scientific Authority to make an NDF as for wild specimens. If an export applicant presents sufficient information for the Scientific Authority to determine that the specimens clearly meet all CITES requirements for artificially propagated as defined in *Res. Conf. 11.11 (Rev. CoP15)*, a simple positive decision may be made to permit export. However, concerns about compliance with these requirements (such as illegal trade of wild-harvested specimens declared as artificially propagated, or use of wild parental stock for nursery propagation of seedlings for export trade) need to be investigated before allowing trade.

Key Questions and Decision Path for Step 2:

**Review Compliance with Artificial Propagation Requirements** 



## **Guidance for Step 2**

Key Question 2.1. Is the permit application for artificially propagated specimens?

### **Guidance notes:**

In most cases the Scientific Authority does not see the specimens to which the permit application refers. It is therefore important that the permit application contains sufficient information to enable the Scientific Authority to answer this and the following Key Questions in Step 2.

If the specimens were harvested from the wild, cultivated from wild collected material, or propagated from wild parental stock, they are treated as wild, requiring an NDF.

If "Yes", record information sources used in the Worksheet for Step 2 and go to Key Question 2.2.

If "No", record reasons for treating specimens as wild-harvested, if not declared as wild harvested, and information sources used in the **Worksheet for Step 2**; then go to Step 3.

**Key Question 2.2.** Is export of the artificially propagated specimens of this species permitted by national or relevant sub-national legislation?

#### Guidance notes:

National or sub-national legislation may specify exemptions or restrictions intended to support positive effects or limit detrimental impacts of artificial propagation on wild populations (e.g. collection of seeds and spores).

Advice of the Scientific Authority must comply with national or relevant sub-national legislation.

If "Yes", record information sources used in the Worksheet for Step 2 and go to Key Question 2.3.

If "No", describe relevant legislation and record information sources used in the **Worksheet for Step 2** and go to Step 9: Decision 9.2.

The Scientific Authority may call upon the Management Authority for additional information or refer to the responsible authority for enforcement.

**Key Question 2.3.** Do the specimens covered by the export permit application clearly meet all requirements for artificial propagation according to *Res. Conf. 11.11 (Rev. CoP15)*?

### **Guidance notes:**

CITES requirements for artificial propagation are met if:

- a)The parental stock has been legally acquired and cultivated or wild-harvested in accordance with *Res. Conf. 11.11 (Rev. CoP15).*
- b) Specimens were produced from artificial propagation in accordance with *Res. Conf.* 11.11 (*Rev. CoP15*).

If an export permit application contains sufficient information for the Scientific Authority to determine that the specimens clearly meet all CITES requirements for artificial propagation according to *Res. Conf. 11.11 (Rev. CoP15),* a simple positive decision can be made allowing a permit to be issued for export. An NDF is not required.

If "Yes", record requirements met and information sources used in the **Worksheet for Step 2**, and go to Step 9: Decision 9.3.

If "No", record information sources used in Worksheet for Step 2 and go to Key Question 2.4.

**NOTE:** In some countries operations cultivating plants have introduced nursery registration schemes, which, if relevant in the country in question, may easily confirm the artificial propagation of the species. Where export permit applications for artificially propagated plants are frequently received for particular species, it may be useful for SAs and MAs to provide guidance on the necessary requirements for recognition of "artificial propagation" of those species under CITES. A register of nursery or cultivating operations meeting these requirements may also facilitate decision making.

**Key Question 2.4.** Are there obvious concerns about compliance of the specimens with CITES requirements for artificial propagation that cannot be resolved by the Scientific Authority by undertaking a detailed NDF?

### Guidance notes:

Concerns about compliance with Res. Conf. 11.11 (Rev. CoP15) may arise, for example:

- If there is significant uncertainty about whether the specimens are cultivated or from wild collection, or whether the parental stock was cultivated or from wild collection
- If the species is not known to be produced nationally according to CITES criteria for conditions for artificial propagation or in sufficient volume to supply the quantity of specimens covered by the export permit application

The Scientific Authority may be unable to state with confidence that the export of artificially propagated specimens complies with *Res. Conf. 11.11 (Rev. CoP15)* and will not have a detrimental impact on the wild population.

If "Yes", record concerns and information sources used in the **Worksheet for Step 2** and go to Step 9: Decision 9.4

The Scientific Authority may call upon the Management Authority for additional information or refer to the responsible authority for enforcement.

If "No", record information sources used in the Worksheet for Step 2 and go to Step 3.

**Endpoint of Step 2:** Scientific Authorities make an initial decision about whether the specimens covered by the export permit application meet the Convention's requirements for artificial propagation, enabling issue of an export permit, whether a detailed NDF is required to investigate concerns about non-compliance and detrimental effects on wild populations, or whether concerns about non-compliance require a negative NDF and referral to the Management Authority or the responsible authority for enforcement.

### **Useful Sources and Examples of Recommended Information**

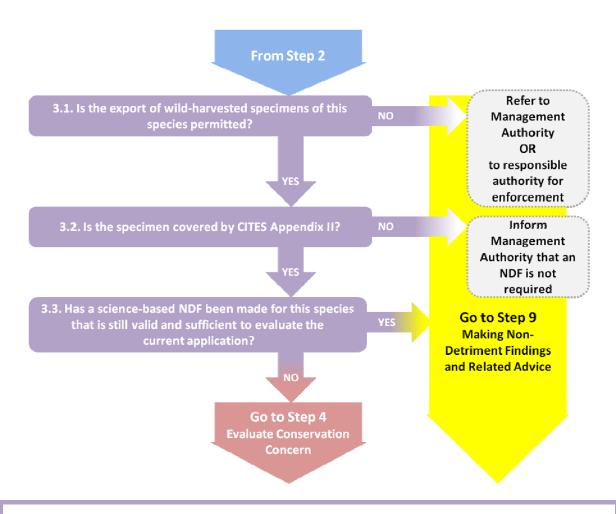
- Export permit application information concerning source of specimens (wild / artificial propagation / unknown)
- National and sub-national legislation relevant to export of this species
- *Res. Conf. 11.11 (Rev. CoP15):* Regulation of trade in plants (http://www.cites.org/eng/res/11/11-11R15.php)
- Nursery surveys and inventories
- Nursery registrations (http://www.cites.org/common/reg/e\_nu.html)

# STEP 3 REVIEW RELEVANT EXCLUSIONS AND PREVIOUSLY-MADE NDFS

# Rationale: why is this step important?

In addition to factors relating to specimen identification, taxonomic stability, and meeting criteria for artificial propagation, several other circumstances may make undertaking a detailed NDF unnecessary for Scientific Authorities. These circumstances include: if international export is banned by national legislation; if the relevant specimens are excluded from regulation by an annotation to the species listing in the CITES Appendices; or if the export permit application is consistent with previous science-based findings.

# Key Questions and Decision Path for Step 3: Review Relevant Exclusions and Previously-Made NDFs



# **Guidance for Step 3**

**Key Question 3.1.** Is the export of wild-harvested specimens of this species permitted by national or relevant sub-national legislation or regulation?

**Guidance notes:** 

• Advice of the Scientific Authority must comply with national or sub-national legislation.

If "Yes", describe the legislation or regulation and its relevance in the **Worksheet for Step 3**, record information sources used, and go to Key Question 3.2.

If "No", describe the legislation or regulation and its relevance in the **Worksheet for Step 3**, record information sources used, and go to Step 9: Decision 9.5

The Scientific Authority may refer to Management Authority for information or to the responsible authority for enforcement.

Key Question 3.2. Is the specimen covered by CITES Appendix II?

### Guidance notes:

- Some specimens are excluded from CITES control by the relevant numbered annotation to Appendix II.
- Specimens determined not to clearly meet all requirements for artificial propagation according to *Res. Conf. 11.11 (Rev. CoP15)* in Step 2 (Key Question 2.3) are not excluded from the NDF in that step.

If "Yes", record information sources used in the **Worksheet for Step 3**, and go to Key Question 3.3.

If "No", describe the reason for exclusion of the specimen from CITES Appendix II in the **Worksheet** for **Step 3**, record information sources used, and go to Step 9: Decision 9.6

Inform the Management Authority that an NDF and CITES export permit are not required.

**Key Question 3.3.** Has the Scientific Authority previously made a science-based NDF for this species that is still valid and is sufficient to evaluate the specimens for the current export permit application?

### Guidance notes:

In some cases, it may be possible for a Scientific Authority to make an NDF based on a previous NDF that established a trade threshold deemed by the Scientific Authority to be non-detrimental to the species. The trade threshold might an export quota, harvest limit, or other management system in place.

- The previous NDF considered conservation concerns, intrinsic biological risk, harvest impacts, trade impacts, and management measures in place (see Steps 4-8 of this guidance document).
- Setting a national export quota that establishes the maximum number of specimens of a species that may be exported over the course of year without having a detrimental effect on the species' survival may meet the CITES requirement for an NDF. Information used to determine a science-based quota is relevant to the steps recommended in this guidance.
  - The current export permit application is consistent with the previous applications.
  - The proposed export of specimens is non-detrimental according to the previous finding.
  - A Party may establish export quotas unilaterally but they can also be set by the CoP (see: www.cites.org/eng/resources/quotas/index.php)
  - However, a Scientific Authority may determine a national export quota to be detrimental to species survival.

For example, the quantity of specimens to be exported may be within a pre-determined quota deemed to be non-detrimental to species survival, or the impact of export of a small number of specimens may be easily evaluated based on previous findings.

If "Yes", describe the previously made NDF, record information sources used in the **Worksheet for Step 3**, and go to Step 9: Decision 9.7

If "No", record absence or deficiencies of a previous NDF, information sources used, and go to Step 4.

**Endpoint of Step 3:** Scientific Authorities may not need to undertake a detailed NDF if export of the specimens involved is banned by national or sub-national legislation, if the specimens are not covered by CITES Appendix II, or if the export permit application is consistent with previous science-based findings.

### **Useful Sources and Examples of Recommended Information**

National and sub-national legislation relevant to export of this species

CITES Species database (http://www.cites.org/eng/resources/species.html)

- Species Appendix listing
- Relevant annotations

Export permit application

- Type of material, part or product (whole plant, plant parts, derivatives)
- Quantity (Number of specimens / volume of material to be exported)
- Purpose of export

Records of trade in specimens and species included in Appendices I, II, and III (in accordance with Art. VIII.6) (http://www.unep-wcmc-apps.org/citestrade/expert\_accord.cfm)

Managing nationally established export quotas

- *Res. Conf. 14.7 (Rev. CoP15)* on Management of nationally established export quotas (http://www.cites.org/eng/res/14/14-07R15.php)
- Periodic reports of the national CITES Authority to the CITES Secretariat, including updates on national export quotas (http://www.cites.org/eng/resources/quotas/index.shtml)

# STEP 4 EVALUATE CONSERVATION CONCERN

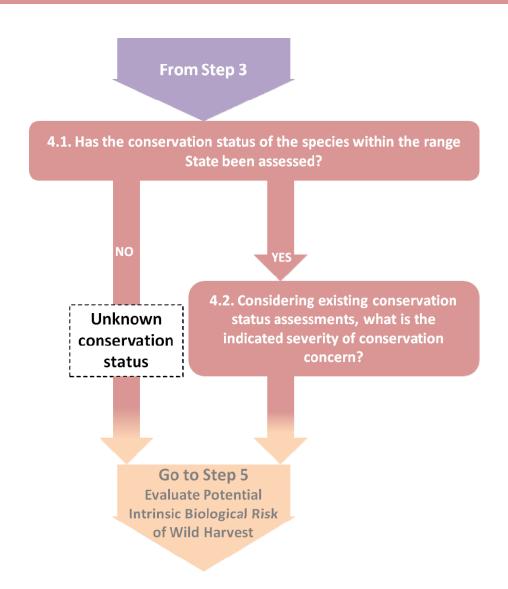
# Rationale: why is this step important?

This step considers existing conservation status assessments to document relevant threats and to support evaluation of the severity of conservation concern associated with the national population or sub-population(s) of the species concerned. It is not intended that the Scientific Authority will undertake conservation status assessments as part of the NDF where these are lacking, out-dated, or incomplete.

Conservation status is an assessment of the likelihood that a species (or sub-population of the species) will become extinct in the near future. Conservation status assessment systems have a variety of forms (e.g., Red Lists, Red Data Books, threatened species listings) and a range of geographic scope (sub-national, national, regional, or global). The definition of assessment criteria and categories describing extinction risk also varies among assessment systems. Existing assessments can provide information that supports the NDF by identifying general threats and severity of conservation concern (Step 4), including some of the factors that are considered in Steps 5-8 of this Guidance: intrinsic biological characteristics (Step 5), harvest impacts (Step 6), trade impacts (Step 7), and management measures in place (Step 8). A detailed, well-documented, and up-to-date conservation status assessment may therefore provide information relevant to several of the remaining steps of this Guidance.

# Key Questions and Decision Path for Step 4:

## **Evaluate Conservation Concern**



## **Guidance for Step 4**

**Key Question 4.1**. Has the conservation status of the species been assessed at any geographic scope that includes the population or sub-population(s) within the range State undertaking the NDF?

### Guidance notes:

Conservation status assessment systems exist in many forms (e.g., Red Lists, Red Data Books, Threatened Species listings, Species at Risk listings). Any such system that has been used to assess the conservation status of the target species may provide information useful for Step 4 and other steps of this Guidance (see Worksheet, Step 4).

Conservation status assessment systems are applied to various geographic scopes:

- Global systems consider the conservation status of a species over its entire natural geographic range (e.g. IUCN Red List Categories and Criteria). For species endemic to one country, a national assessment is also a global assessment.
- Multi-country / regional systems consider conservation status of a species for only the part of its natural geographic range that occurs within the defined region (e.g., The Red Data Book for a particular country; regional applications of the IUCN Red List Categories and Criteria)
- National systems consider conservation status of a species for only the part of its natural geographic range that occurs within the national boundaries (e.g. national Red Lists of threatened species). For species endemic to one country, a national assessment is also a global assessment.
- Sub-national systems consider the conservation status of a species for only the part of its natural geographic range that occurs within a province, state, protected area, or other defined area within national boundaries.

Existing conservation status assessments of any geographic scope that include all or parts of the national population of the species may provide information useful for Step 4 and other steps of this Guidance (see Worksheet, Step 4). Current assessments should be used wherever available; out of date or old assessments may contain useful information but they should be treated with an understanding that the information on which they were based may no longer be accurate.

If "Yes", record existing conservation status assessments relevant to the national or sub-national populations in the **Worksheet for Step 4**, and go to Key Question 4.2

If "No", record results in the Worksheet for Step 4, and go to Step 5

**Key Question 4.2.** Considering the identified threats and other criteria contributing to existing conservation status assessments relevant to the national and sub-national population(s) of the species, what is the indicated severity ("Low", "Medium", "High", or "Unknown") and scope ("None", "Local", "National", "Global", or "Unknown") of conservation concern?

#### Guidance notes:

Refer to the table of **Factors to Consider: Conservation Concerns** below to evaluate the severity and scope of conservation concern indicated by existing relevant conservation status assessments.

The Scientific Authority may find information useful for Step 4 (and steps 5-8) in this Guidance in any existing assessment. If the national population or sub-population(s) of the species have been included in more than one assessment system or geographic scope of assessment, the Scientific Authority may select one assessment to evaluate the Severity of Conservation Concern that best combines the following qualities:

- Most indicative of the threat of extinction of the national population and sub-populations of the species
- Most recent/up to date
- Most transparent and informative criteria for identifying threats and other factors on which the assessment is based

A national conservation status assessment is most relevant to the national scope of NDFs, but many species included in CITES Appendix II do not have national assessments. In some jurisdictions species conservation status is evaluated only at sub-national levels (e.g. state or province), and some species may have been assessed only at the regional or global scope. (Note that for endemic species, a national assessment is also a global assessment.) Where a national assessment is lacking or out-dated, a global or regional assessment can provide useful information about threats and indicate the severity of concern. However, caution must be taken when considering the national implications of global conservation status, particularly for a widespread or globally distributed species. A national or sub-national population may be considered threatened (e.g., by localized impacts on locally small populations) while the global population may not qualify as threatened. Alternatively, the global populations may be more secure (e.g., based on the absence of threats or the management in place).

Conservation status assessments may take many factors into account to evaluate risk of extinction. These factors may be relevant to other Steps in this Guidance. For example:

- Number of individual remaining in the population or sub-population being assessed, and recent trends in population size (Steps 5 and 6)
- Barriers to reproduction and dispersal, such as population fragmentation (Step 5)
- Known threats, such as harvest and trade impacts, loss or degradation of habitat (Steps 6 and 7)
- Existence and effectiveness of management systems in place (Step 8)

Use the Worksheet for Step 4 to record:

- Conservation status (category) assessed and relevant criteria contributing to the assessment, and the severity of conservation concern ("Low", "Medium", "High", or "Unknown") indicated in the table of **Factors to Consider: Conservation Concerns**
- Specific threats and their scope as indicated in the table of Factors to Consider: Conservation Concerns (if information about scope of threats is available in the existing assessments).

This response affects the quality of information recommended for Steps 5-8, the overall management rigour required to mitigate (reduce the severity of) the conservation concerns identified (Step 8), and the degree of precaution that should be applied to making the NDF (Step 9).

To support the evaluation of appropriate rigour of existing management measures (Step 8), summary lists of threats (and their scope) associated with "Low", "Medium", "High", and "Unknown" severity of conservation concern will be transferred to the **Worksheet for Step 8**, **Information Evaluation Matrix, Part 1**.

 $\rightarrow$  Go to Step 5

**Endpoint of Step 4:** Based on existing (and current) conservation status assessments, threats contributing to the risk of extinction of the national population or sub-population(s) are documented, and their contribution to the severity of conservation concern is evaluated by the Scientific Authority. The contribution of information from existing conservation status assessments

to identification of intrinsic risks (Step 5), wild-harvest impacts (Step 6), trade impacts (Step 7), and management measures (Step 8) is documented. Identified scope of conservation concern is particularly relevant to Step 8.

### **Useful Sources and Examples of Recommended Information**

Sub-national and national conservation status assessment systems:

- State, provincial, and national Red Data books, nature conservation act listings
- On-line national Red Lists: (http://www.regionalredlist.com)
- Conservation Data Centres (for example, see www.natureserve-canada.ca/en/cdcs.htm)

Multi-country / regional conservation status assessment systems:

- NatureServe Explorer (United States and Canada) (http://www.natureserve.org/explorer/)
- Red Data Book of the Russian Federation (http://2mn.org/engl/rdbrf\_en.htm)
- North Africa Freshwater Biodiversity (regional application of IUCN Red List categories and criteria)

(http://www.iucn.org/about/union/secretariat/offices/iucnmed/iucn\_med\_programme/spe cies/species\_assessments/freshwater\_habitats/freshwater\_northafrica/)

Global conservation status assessment systems:

IUCN Red List of Threatened Species (http://www.iucnredlist.org)

### **Factors to Consider: Conservation Concerns**

The factors and indicators defined in this table use information from existing conservation status assessments in simple rankings of severity and scope of conservation concern. These rankings use IUCN Red List categories and criteria as a benchmark against which Scientific Authorities can compare any existing assessment categories and criteria applied in national, sub-national, and other relevant conservation status assessment systems (http://www.iucnredlist.org/technical-documents/categories-and-criteria).

Used in combination with the **Worksheet for Step 4**, Scientific Authorities can evaluate the severity of conservation concern for the national or sub-national populations of species requiring NDFs. This record is needed for Step 8 (Evaluate Appropriate Rigour of Existing Management Measures) in preparation for **Step 9 (NDF decision and advice to the CITES Management Authority).** 

If there is more than one relevant conservation status assessment, and the results differ, see the Guidance notes for Key Question 4.2 (above).

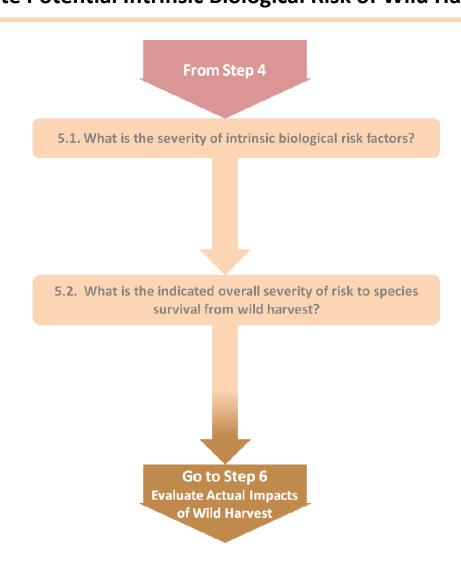
|                         | Severity of  |   |  |
|-------------------------|--|---|--|
| Factor                  | Conservation   | Indicator   |  |
|                         | Concern  |   |  |
|                         | Low  | The species, population, or sub-population has been assessed<br>and is <i>not considered to be threatened</i> . The assessment or<br>listing is based on defined criteria (e.g., IUCN Red List category<br>Least Concern/LC or equivalent categories used in other<br>systems). Note that the absence of conservation status<br>assessment cannot be assumed to indicate that the species,<br>population, or sub-population is not threatened (see indictors<br>for "unknown" below).   |  |
|                         | Medium   | The species, population, or sub-population has been assessed<br>and is considered to <i>nearly qualify as threatened</i> . The<br>assessment or listing is based on defined criteria (e.g., IUCN<br>Red List categories Near Threatened/NT, Vulnerable/VU, or<br>equivalent categories used in other systems).  |  |
| Severity of             | High   | The species, population, or sub-population has been assessed<br>and <i>qualifies as threatened</i> . The assessment or listing is<br>based on defined criteria (e.g., IUCN Red List Critically<br>Endangered/CR, Endangered/EN, or equivalent categories<br>used in other systems).   |  |
| conservation<br>concern | Unknown  | <ul> <li>Conservation status has not been assessed for the species, population, or sub-population (e.g., IUCN Red List category Not Evaluated/NE, equivalent categories used in other systems, or absence of any assessment or listing; or</li> <li>Conservation status has been assessed but the severity of conservation concern cannot be determined:         <ul> <li>a) There is insufficient data to evaluate against defined criteria (e.g., IUCN Red List category Data Deficient/DD or equivalent categories used in other systems); or</li> <li>b) The existing assessment / listing criteria are not defined so that Severity of Conservation Concern cannot be evaluated; or</li> <li>c) The assessment is out-dated or in doubt</li> </ul> </li> </ul> |  |
|                         | conservation sta   | his factor:<br>ders any existing sub-national, national, regional, or global<br>itus assessments that include population or sub-population(s) of<br>in the country undertaking the NDF.   |  |
|                         | None   | The species is not considered threatened and no threats have been identified  |  |
|                         | Local  | Identified threats affect only one or a few sub-populations of<br>the species, but other sub-populations are not affected   |  |
| Scope of                | National   | Identified threats affect the national population of the species  |  |
| conservation            | Global   | Identified threats affect the entire global population of the   |  |
| concern                 |  | species   |  |
|                         | Unknown  | The conservation status of the species has not been assessed  |  |
|                         | <b>Explanation of t</b><br>This factor consi<br>the distribution | ders the geographic extent of identified threats in relation to   |  |

# STEP 5 EVALUATE POTENTIAL INTRINSIC BIOLOGICAL RISKS OF WILD HARVEST

# Rationale: why is this step important?

Some plant species are naturally more susceptible to detrimental effects of wild harvest and commercial trade than other species, based on intrinsic biological characteristics. In this Guidance, "intrinsic biological risk" is understood to indicate that certain biological characteristics contribute to the risk that wild harvest will be detrimental to species survival. Using the intrinsic biological characteristics, Scientific Authorities can identify the particular biological factors that contribute to higher or lower severity of risk that wild harvest will be detrimental to species survival, and assess whether the overall risk to species survival is high, medium, or low. The higher the severity of risk, the greater the requirements for information quality, management rigour, and precaution that should be sought for the NDF in Steps 6-9.

# Key Questions and Decision Path for Step 5: Evaluate Potential Intrinsic Biological Risk of Wild Harvest



## **Guidance for Step 5**

**Key Question 5.1**. Consider the intrinsic biological characteristics that affect the potential risk of wild harvest to species survival. Is the severity of intrinsic biological risk indicated for each of these factors "Low", "Medium", "High", or "Unknown"?

### **Guidance notes:**

From the many intrinsic biological characteristics that might be considered relevant to the impact of wild harvest on species survival, the following have been consistently identified in CITES discussions and documents related to making science-based NDFs (See Cancun NDF Workshop Perennial plants working group results www.conabio.gob.mx/institucion/cooperacion internacional/TallerNDF/wg2.html

#### **IUCN** Checklist

http://data.iucn.org/themes/ssc/our\_work/wildlife\_trade/citescop13/CITES/guidance.htm, *Res. Conf. 16.7* http://www.cites.org/eng/res/16/16-07.php):

- 1) Plant part harvested and plant life form
- 2) Geographic distribution
- 3) National population size and abundance
- 4) Habitat specificity and vulnerability
- 5) Regeneration
- 6) Reproduction
- 7) Role of the species in its ecosystem

**Indicators of severity of risk** associated with each of these intrinsic biological characteristics that affect the risk of wild harvest to species survival are elaborated below in the table of **Factors to Consider: Intrinsic Risk of Wild Harvest to Species Survival**.

**Recommended information quality**: For species lacking relevant conservation status assessments in Step 4, Scientific Authorities will need to gather any available information about intrinsic biological characteristics for Step 5. For species with conservation status identified in Step 4 as "low concern", it is likely sufficient for Scientific Authorities to use routine verification sources (see first column of table "Useful Sources and Examples of Recommended Information Quality") to gather any additional information needed about the species' intrinsic biological characteristics to complete Step 5. For species identified in Step 4 as "Medium", "High" or "Unknown" conservation concern, the effort to locate available higher-quality information is recommended to fill any remaining information gaps for Step 5.

Use the **Worksheet for Step 5** to record available information corresponding to each of these factors and the severity of risk indicated.

To support the evaluation of appropriate rigour of existing management measures (Step 8), summary lists of "Low", "Medium", "High", and "Unknown" intrinsic biological risk factors will be transferred to the **Worksheet for Step 8, Information Evaluation Matrix, Part 1**.

 $\rightarrow$  Go to Key Question 5.2.

**Key Question 5.2**. Considering the potential severity of intrinsic biological risk indicated for the selected factors, is the indicated overall severity of risk to species survival from wild harvest "Low", "Medium", "High", or "Unknown"?

#### Guidance notes:

If there is a majority of factors associated with one severity level of intrinsic biological risk in the responses to Key Question 5.1, record that severity of risk in the **Worksheet for Step 5**.

If there is not a majority of factors associated with one risk severity level, the precautionary response is to record the highest risk severity level indicated by available information about the intrinsic biological risk factors (e.g. "Precautionary Medium" or "Precautionary High").

This response affects the quality of information recommended for Steps 6-7, the overall management rigour required to mitigate (reduce the severity of) the intrinsic biological risks identified (Step 8), and the degree of precaution that should be applied to making the NDF (Step 9).

 $\rightarrow$  Go to Step 6.

**Endpoint of Step 5:** Ranking of intrinsic biological risk is used to guide Scientific Authorities to seek higher quality information about harvest and trade impacts related to higher risk and unknown intrinsic biological characteristics (Steps 6 and 7), to require greater management rigour for higher levels of severity of risk (Step 8), and to use greater precaution in making NDFs for those species with overall higher intrinsic biological risk (Step 9).

### **Useful Sources and Examples of Recommended Information Quality**

| All Species / Specimens<br>Requiring a Detailed NDF   | Species with Medium, High,<br>and Unknown Severity of<br>Conservation Concern<br>Identified in Step 4   | Species with High and<br>Unknown Severity of<br>Conservation Concern<br>Identified in Step 4  |
|---|---|---|
| <ul> <li>Routine verifications:</li> <li>Permit application</li> <li>Results of detailed<br/>conservation status<br/>assessments (outputs from<br/>Step 4 recorded in<br/>Worksheet for Step 4)</li> <li>Scientific publications and<br/>databases providing<br/>taxonomic description of<br/>species, floras, vegetation<br/>type / zone maps</li> </ul> | <ul> <li>Existing qualitative information:</li> <li>Herbarium records</li> <li>Vegetation surveys and<br/>inventories</li> <li>Ecological risk assessments</li> <li>Relevant knowledge and<br/>expertise from scientists,<br/>harvesters, local<br/>communities, other<br/>resource managers</li> <li>Management plans</li> </ul> | <ul> <li>Existing quantitative<br/>information:</li> <li>Comprehensive mapping of<br/>suitable habitat combined<br/>with field verification</li> <li>Resource assessment</li> <li>Sampled and modelled<br/>population parameters and<br/>demographic studies (e.g.,<br/>abundance, population<br/>trends, regeneration rates)</li> <li>Analyses of satellite<br/>imagery (changes in<br/>vegetation cover over time)</li> </ul> |

# Factors to Consider: Intrinsic Biological Risk of Wild Harvest

The factors and indicators defined in this table use information about the intrinsic biological characteristics of the species concerned with a ranking of risk severity level: low, medium, high, and unknown. Scientific Authorities can identify specific factors of risk and evaluate the general severity of risk of wild harvest to species survival by using this table in combination with the **Worksheet for Step 5**.

For most species, information will be available for Factors 1 and 2, but not for all of the factors included in the table. Record available information and unknown factors in the **Worksheet for Step 5**: this record is needed for Step 8 (Evaluate Appropriate Rigour of Existing Management Measures) in preparation for **Step 9 (NDF decision and advice to the CITES Management Authority).** 

|    | Intrinsic biological                                   | Risk   | Indicator   |
|----|--|--|---|
| f  | actors related to risk                                 | severity   |   |
|    |  | Low  | Harvest of abundant leaves, flowers or fruits   |
|    |  | Medium   | Exudates (sap, resin); harvest of offshoots from parent plant (e.g., cycads)  |
|    |  | High   | Harvest of whole plants; harvest of bulbs, bark or roots;<br>apical meristems (growing tip) of monocarpic species (plants<br>that flower and produce seeds only once in their lifetime).                      |
|    |  | Unknown  | Information about this factor is unavailable.   |
|    |  | Explanatio   | n of this factor:   |
| 1. | Plant part harvested<br>versus life form of<br>species | The resilience of the species concerned is dependent on the plant part<br>that is harvested in relation to the ability of the individual plant and the<br>harvested population to recover. For example, harvest of leaves from a<br>tree species is regarded as having a low risk of killing the tree or<br>decreasing the population over time, while harvest of roots from an<br>herbaceous species rates as high risk because each plant harvested may<br>be destroyed by the harvest. For the evaluation of this factor, the life<br>form of the species (annual, biennial, perennial, geophyte, shrub, and<br>tree) has to be taken into account.<br>The impacts of harvest practices that are more destructive than<br>necessary to obtain the material used in trade (e.g., if entire tree<br>branches are cut to harvest leaves), are considered in <b>Step 6, Factor 1:</b><br>"impact of harvest on individual plants" |   |
|    |  | Low  | Distribution is widespread, commonly occurring through the country (likely in several countries / more than one continent).   |
|    |  | Medium   | Distribution is restricted to a relatively small part of the country (and likely to few countries).   |
| 2. | Geographic<br>distribution                             | High   | Distribution is locally restricted, i.e. endemic, found in only one or few localities.  |
|    |  | Unknown  | Information about this factor is unavailable.   |
|    |  | Explanation of this factor:  |   |
|    |  | range and o  | assesses the known (primarily) national / (secondarily) global<br>distribution of the species. Consider whether the distribution<br>ies is broad and continuous, or to what degree it is restricted<br>ented. |

|    | Intrinsic biological                     | Risk  | Indicator  |  |  |
|----|--|---|--|--|--|
| f  | actors related to risk                   | severity  |  |  |  |
|    |  | Low   | Sub-populations of the national population are large and spread homogeneously across the landscape   |  |  |
|    |  | Medium  | Sub-populations of the national population mostly medium-<br>sized, sometimes large, unevenly distributed  |  |  |
|    |  | High  | Sub-populations of the national population are always small; scattered in low density across the landscape   |  |  |
| 3. | National population                      | Unknown   | Information about this factor is unavailable.  |  |  |
|    | size and abundance                       | Explanatio  | n of this factor:  |  |  |
|    |  | This factor assesses the spatial distribution across the range of the species. It assesses whether populations are large, abundant and homogeneous or small, clumped and scattered. This factor may be assessed differently in different range countries because a species that is distributed across national political boundaries may be more abundant in the centre of its natural range and less abundant at the periphery, as well as other factors affecting the species. |  |  |  |
|    |  | Low   | Species is highly adaptable to various habitat types; the habitat is stable (not declining in area or quality)   |  |  |
|    |  | Medium  | Species is adapted to a few stable habitat types or is adapted to a variety of habitat types that are declining in area or quality   |  |  |
| 4. | Habitat specificity<br>and vulnerability | High  | Species is narrowly specific to one habitat type or to only a few threatened habitat types that are declining in area or quality   |  |  |
|    |  | Unknown   | Information about this factor is unavailable.  |  |  |
|    |  | Explanation of this factor:   |  |  |  |
|    |  | This factor assesses habitat preference of the species concerned. It looks at the availability and abundance of habitats occupied and also at the threat to these habitats.   |  |  |  |
|    |  | Low   | Species is fast growing, reproduces early and/or easily re-<br>sprouting after harvest;  |  |  |
|    |  | Medium  | Growth rate medium and partly re-sprouting after harvest   |  |  |
|    |  | High  | Species is slow growing, late to reproduce and/or not re-<br>sprouting.  |  |  |
| 5. | Regeneration                             | Unknown   | Information about this factor is unavailable   |  |  |
|    |  | This factor<br>ability to re<br>general gro   | n of this factor:<br>assesses the recovery capacity of the individual plant: i.e., the<br>egenerate the material harvested. Aspects of this are the<br>owth rate and especially the (re-)sprouting capability<br>creepers, clonal growth) of perennials. |  |  |

| Intrinsic biological      | Risk   | Indicator  |  |
|---------------------------|--|--|--|
| factors related to risk   | severity   |  |  |
|                           | Low  | Species reproduces asexually or is wind pollinated; many viable seeds with abiotic dispersal; long-lived seed bank   |  |
|                           | Medium   | Species reproduces mainly sexually and has common pollinators; seed dispersal biotic with common dispersers  |  |
|                           | High   | Species is dioecious (male and female flowers on separate plants) or monocarpic (flowers and sets seed only once); adapted to specialised pollinators and/or seed dispersers; produces few viable seeds; short-lived seed bank                   |  |
|                           | Unknown  | Information about this factor is unavailable   |  |
|                           | Explanatio   | n of this factor:  |  |
| 6. Reproduction           | This factor evaluates the relative reproductive specialization of the species concerned, where asexual reproduction, abiotic pollination and seed dispersal (e.g., by wind or water), and abundant pollinators and seed dispersers are less specialized than sexual reproduction, biotic pollination and seed dispersal, and infrequent pollinators and seed dispersers, as well as whether species have short or long-lived seed banks for regeneration. A reduction in availability of individual plants or reproductive parts (flowers, seeds) will have a greater impact on plant species with more specialized adaptations.<br>This factor very generally addresses the recovery capacity of the harvested population: i.e., the ability of the remaining plants to rebuild the population or to repopulate areas where individuals or sub-populations have been removed. |  |  |
|                           | Low  | No known dependent species or key functions  |  |
|                           | Medium   | Not relevant: see explanation below  |  |
|                           | High   | Keystone species, nurse plant, major food source for other species   |  |
|                           | Unknown  | Information about this factor is not available.  |  |
|                           | Explanation of this factor:  |  |  |
| 7. Role of the species in | This factor considers the role of the species in the ecosystem and   |  |  |
| its ecosystem             | whether ecosystem processes are interrupted or changed by the harvest  |  |  |
|                           |  | ies. Is the species a keystone or guild species, do other  |  |
|                           |  | end on it for survival (e.g., food source)?  |  |
|                           | be included<br>"medium" i  | mation about this factor is not commonly available, but may<br>I in some detailed conservation status assessments. A<br>indicator is not meaningful for this factor. A species either<br>es not, have a known key ecosystem function as defined. |  |

# STEP 6 EVALUATE IMPACTS OF WILD HARVEST

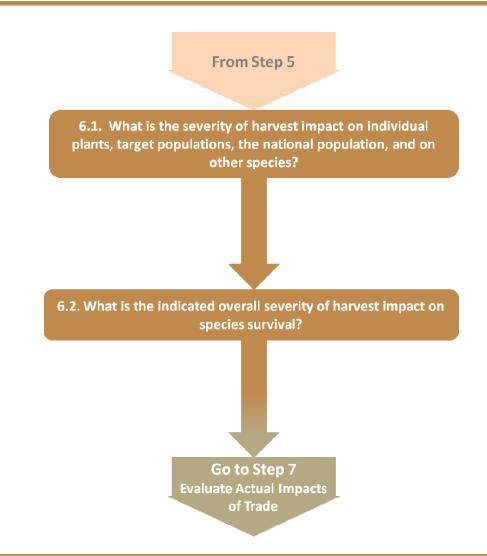
# Rationale: why is this step important?

The impacts of wild harvest can be detrimental to the individual plants, to the harvested populations, and to the national population of the species concerned overall, as well as to the species' ecosystem and other species on which it depends. Scientific Authorities can identify and evaluate these impacts by considering the best currently available information about the harvest practice used and harvest intensity (e.g., proportion affected of the individual plant, harvested populations, and the national population overall). Although population decline may be caused by impacts unrelated to wild harvest (which may have been identified in existing conservation status assessments in **Step 4**), population trends can also be a useful indicator of detrimental impact of wild harvest.

In some cases, existing management measures may mitigate (reduce the severity of) harvest impacts. Therefore, this Step considers actual impact rather than potential impact. Management measures are considered in Step 8.

The greater the severity of wild harvest impact on the species concerned, the greater are the requirements of information quality, management rigor, and precaution that Scientific Authorities should apply to the NDF.

# Key Questions and Decision Path for Step 6: Evaluate Impacts of Wild Harvest



# **Guidance for Step 6**

**Key Question 6.1.** Considering the impacts of wild harvest on species survival, is the severity of harvest impact on individual plants, target populations, the national population, and on other species "Low", "Medium", "High", or "Unknown"?

#### **Guidance notes:**

Factors that affect the impact of wild harvest on species survival are elaborated below in the table **Factors to Consider: Impacts of Wild Harvest.** 

**Recommended information quality**: For species identified in Step 4 as "Medium", "High" or "Unknown" conservation concern, or identified in Step 5 as "Medium", "High", or "Unknown" risk, the effort to locate available higher-quality information is recommended to fill any remaining information gaps for Step 6. For species lacking relevant conservation status

assessments in Step 4, Scientific Authorities will need to gather any available information on harvest impacts for Step 6. For species with conservation status identified in Step 4 as "low concern" and "intrinsic biological risk" identified as "Low" in Step 5, it is likely sufficient for Scientific Authorities to use routine verification sources to gather any additional information needed about actual harvest impacts to complete Step 6.

Use the **Worksheet for Step 6** to record available information corresponding to each of the harvest impact factors and the severity of impact indicated (see table of Factors to Consider: Impacts of Wild Harvest, below).

In some cases, existing management measures may mitigate (reduce the severity of) harvest impacts. This information should be noted under the relevant impact factor. This information will be considered in Step 8.

To support the evaluation of appropriate rigour of existing management measures (Step 8), summary lists of "Low", "Medium", "High", and "Unknown" harvest impact factors will be transferred to the **Worksheet for Step 8**, Information Evaluation Matrix, Part 1.

 $\rightarrow$  Go to Key Question 6.2.

**Key Question 6.2.** Considering the severity of harvest impact indicated for the selected factors, is the indicated overall severity of harvest impact on species survival "Low", "Medium", "High", or "Unknown"?

#### Guidance notes:

If there is a majority of factors associated with one level of harvest impact severity in the responses to Key Question 6.1, record that severity of impact in Worksheet and Draft Report (Step 6).

If there is not a majority of factors associated with one impact severity level, the precautionary response is to record the highest impact severity level indicated by available information harvest impact factors (e.g. "Precautionary Medium" or "Precautionary High").

This response affects the quality of information recommended for Steps 7 and 8, the overall management rigour required to mitigate (reduce the severity of) the harvest impacts identified (Step 8), and the degree of precaution that should be applied to making the NDF (Step 9).

 $\rightarrow$  Go to Step 7.

**Endpoint of Step 6:** Based on the best available information of recommended quality, Scientific Authorities determine the severity of impact of wild harvest on individual plants, on the harvested populations, the national population, and on other species. An overall ranking of harvest impact is used to guide Scientific Authorities to expect greater management rigour for higher levels of severity of harvest impact (Step 8), and to use greater precaution in making NDFs for those species with overall higher or unknown severity of harvest impact (Step 9)

| All Species / Specimens<br>Requiring a Detailed NDF   | Species with Medium, High<br>and Unknown Severity of<br>Conservation Concern or Risk<br>Identified in Steps 4-5  | Species with High and<br>Unknown Severity of<br>Conservation Concern or Risk<br>Identified in Steps 4-5:  |
|---|--|---|
| <ul> <li>Routine verifications:</li> <li>Permit application (number or volume of specimens included in relation to other permits for the same species in the current year)</li> <li>Conservation status assessments (Step 4) – population trends and harvest impacts</li> <li>Scientific publications / reports describing harvesting practices, population trends</li> </ul> | <ul> <li>Existing qualitative information:</li> <li>Harvest method (e.g.,<br/>written or verbal<br/>instructions for harvesters,<br/>Good Practice guidelines,<br/>Standard Operating<br/>Procedures)</li> <li>Management plans</li> <li>Vegetation surveys and<br/>inventories (e.g. surveys<br/>conducted at harvest<br/>locations and at sites<br/>protected from harvest)</li> <li>Expert, harvester, local<br/>community, resource<br/>manager reports of actual<br/>harvest practices used</li> <li>Qualitative indices (e.g.,<br/>harvesters' perceptions of</li> </ul> | <ul> <li>Existing quantitative<br/>information:</li> <li>Records of harvest yields<br/>(e.g., volume/area/year)<br/>and frequencies</li> <li>Commercial census</li> <li>Quantitative indices (e.g.,<br/>roots per pound harvested<br/>as an indicator of<br/>population size and age-<br/>class distribution)</li> <li>Monitoring data, sampled<br/>and modelled population<br/>parameters (e.g., changes<br/>in abundance, distribution,<br/>age or size-class structure,<br/>regeneration)</li> </ul> |

# **Useful Sources and Examples of Recommended Information Quality**

# Factors to Consider: Impacts of Wild Harvest

The factors and indicators defined in this table use information about the harvest practices, and population trends in a simple ranking of impact severity: low, medium, high, and unknown. Scientific Authorities can identify and evaluate detrimental impacts of wild harvest on the individuals, target populations, and species concerned by using this table of factors in combination with the **Worksheet for Step 6.** 

change in resource availability and quality)

For most species, information will be available for Factor 1 but may be more difficult to locate for Factors 2-4. Record available information and unknown factors in the **Worksheet for Step 6:** this record is needed for Step 8 (Evaluate Appropriate Rigour of Existing Management Measures) in preparation for **Step 9 (NDF decision and advice to the CITES Management Authority).** 

| Factor   | Harvest<br>impact<br>severity | Indicator  |
|--|-------------------------------|--|
| 1. Impact of<br>harvest on<br>individual<br>plants | Low                           | <ul> <li>Non-lethal harvest (plant part harvested and practice used*)</li> <li>Small proportion of the yield (e.g. leaves, seeds, fruit) per plant is harvested and is unlikely to reduce reproductive success</li> <li>Harvest frequency is low relative to the rate of regeneration of the part harvested (e.g., once per season)</li> </ul> |
|  | Medium                        | <ul> <li>Harvest (plant part harvested and practice used*) sometimes<br/>lethal</li> </ul>   |

|                                     | Harvest   | Indicator   |
|-------------------------------------|---|---|
| Factor                              | impact  |   |
|                                     | severity  |   |
|                                     | High  | <ul> <li>Small proportion of yield of sap, resin, bark, roots per plant is harvested OR large proportion of yield of leaves, seeds, fruit per plant is harvested, and is likely to reduce reproductive success</li> <li>Harvest frequency is low relative to the rate of regeneration of the part harvested (e.g., once per season)</li> <li>Harvest (plant part harvested and practice used*) is lethal</li> <li>Large proportion (whole plants, bulbs, bark, roots, apical meristems of monocarpic species) per plant is harvested</li> <li>Harvest frequency is high relative to the rate of regeneration of the part harvested (e.g., numerous times per season)</li> </ul> |
|                                     | Unknown   | <ul> <li>Information about this factor is unavailable</li> </ul>  |
|                                     | Explanation:  |   |
|                                     |   | onsiders the characteristics of wild harvest that affect the survival ctive capacity of individual plants.  |
|                                     | is possible th whereas the  | ne part of a plant harvested is not always just the part used: e.g., it<br>at the common harvest practice may be lethal for individual plants<br>targeted plant parts could be harvested in a non-lethal manner<br>down a tree to harvest the fruit or leaves).   |
|                                     | Low   | <ul> <li>Harvest spread over a broad range of age/size-classes</li> <li>Small proportion of individual plants in the population is affected by harvest (quantity harvested is small in comparison with quantity available for harvest)</li> </ul>   |
|                                     | Medium  | <ul> <li>Moderately selective harvest of age/size class</li> <li>Moderate proportion of individual plants in the population is affected by harvest (quantity harvested is moderate in comparison with quantity available for harvest)</li> </ul>  |
| 2. Impact of                        | High  | Highly selective harvest of one age/size- class (except if age-<br>class selected is no longer reproducing)   |
| harvest on<br>target<br>populations |   | <ul> <li>Large proportion of individual plants in the population is<br/>harvested (quantity harvested is large in comparison with<br/>quantity available for harvest)</li> </ul>  |
| μομαίατιστις                        | Unknown   | Information about this factor is unavailable  |
|                                     | Explanation:  |   |
|                                     | viability of br<br>individuals to<br>from other p<br>collecting mo<br>species survi | onsiders the characteristics of wild harvest that affect the long-term<br>reeding populations, such as recruitment (the addition of<br>a breeding population through reproduction and/or dispersal<br>opulations). For example, if the target population is very small,<br>ost of the seeds may have a large impact on population viability and<br>val. The actual off-take should be considered, which may include a<br>cion of wasted material that is not accounted for in documentation<br>a trade.   |

|    |                            | Harvest   | Indicator   |
|----|----------------------------|---|---|
|    | Factor                     | impact  |   |
|    |                            | severity  |   |
|    |                            | Low   | <ul> <li>A small proportion of national population affected by wild<br/>harvest</li> </ul>  |
|    |                            |   | <ul> <li>Harvest infrequent with respect to the rate of replacement of<br/>harvested individuals</li> </ul>   |
|    |                            |   | Population numbers and distribution stable or increasing  |
|    |                            | Medium  | <ul> <li>Harvest occurs regularly but low-to-moderate proportion of<br/>the national population affected</li> </ul>   |
| 3. | Impact of                  |   | Population numbers and distribution stable  |
|    | harvest on<br>national     | High  | <ul> <li>High proportion of national population accessible and<br/>targeted for harvest</li> </ul>  |
|    | population                 |   | Long term, continuous harvest   |
|    | of targeted                |   | <ul> <li>Population numbers and distribution declining due to harvest</li> </ul>  |
|    | species                    | Unknown   | Information about this factor is unavailable  |
|    |                            | Explanation:  |   |
|    |                            | harvest impa  | onsiders the characteristics of wild harvest that affect scope of<br>ct, and the long-term viability of (primarily) the national<br>f the species concerned.  |
|    |                            |   | nation about population trend (increasing, stable, or decreasing)<br>able from existing conservation status assessments (Step 4).   |
|    |                            | Low   | <ul> <li>Target species easy to identify, unlikely to be confused with other species</li> <li>Harvest practices have a minimal (or even positive) effect on non-target species and the environment (e.g., animals that</li> </ul>   |
|    |                            |   | eat fruit, seeds; removal of an alien/invasive species)   |
|    |                            | Medium  | Target species occasionally confused with other species   |
|    |                            |   | Harvest practices occasionally disruptive to non-target   |
|    |                            |   | species or environment  |
|    |                            |   | Harvest has a moderate effect on resources available for<br>other species   |
|    |                            | High  | • Target species is easily confused with other species;   |
|    |                            |   | indiscriminate harvest of the target species in place of<br>another look-alike species, or of another look-alike species in   |
| 4. | Harvest                    |   | place of the target species   |
|    | impact on<br>other species |   | <ul> <li>Harvest practices have a substantially negative effect on non-<br/>target species or the environment</li> </ul>  |
|    | other species              | Unknown   | <ul> <li>Information about this factor is unavailable</li> </ul>  |
|    |                            | Explanation:  |   |
|    |                            | Article IV par  | agraph 3 of the Convention text states that "the export of  |
|    |                            | species throu   | any such species should be limited in order to maintain that ughout its range and at a level consistent with its role in the n which it occurs".  |
|    |                            | This factor co<br>species eithe<br>species that<br>as in the case | onsiders the characteristics of wild harvest that may impact other<br>r accidentally (as in the case of harvest of look-alike species) or<br>depend on the species concerned (e.g., for food or micro-habitat,<br>e of some epiphytes). Harvest damage to the target species'<br>r to other species on which it depends can reduce the viability of |

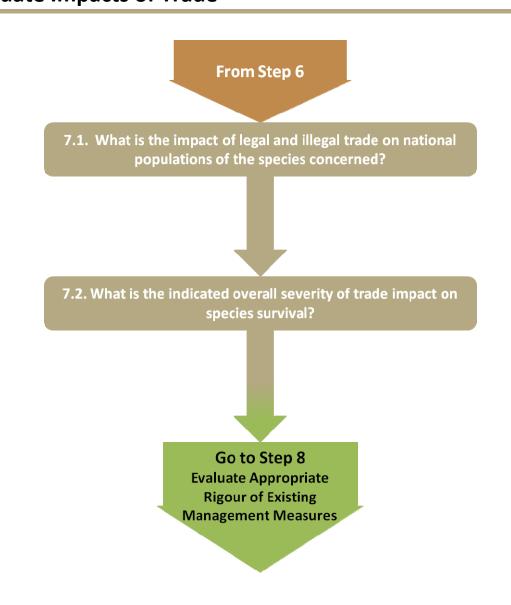
# STEP 7 EVALUATE IMPACTS OF TRADE

# Rationale: why is this step important?

The impacts of trade can be detrimental to survival of the species concerned. Trade is the potential threat most relevant to CITES. Scientific Authorities can identify and evaluate these impacts by considering the available information about the scale and trend of legal and illegal trade. Although the impact of all harvest is considered (in step 6) whether for domestic or international trade, it is useful to consider the impact of international trade in relation to that of any domestic trade (including any illegal trade). The greater the severity of trade impact on the species concerned, the greater are the requirements of information quality, management rigor, and precaution that Scientific Authorities should apply to making an NDF.

In some cases, existing management measures may mitigate (reduce the severity of) trade impacts. Therefore, this Step considers actual impact rather than potential impact. Management measures are considered in Step 8.

# Key Questions and Decision Path for Step 7: Evaluate Impacts of Trade



# **Guidance for Step 7**

**Key Question 7.1.** Considering the impacts of trade on species survival, is the severity of legal and illegal trade impact on national populations of the species concerned "Low", "Medium", "High", or "Unknown"?

#### **Guidance notes:**

Factors that affect the impact of trade on species survival are elaborated below in the table **Factors to Consider: Impacts of Trade.** 

**Recommended information quality**: For species identified in Step 4 as "Medium", "High" or "Unknown" conservation concern, and/or identified in Step 5 as "Medium", "High", or

"Unknown" risk, and/or identified in Step 6 as "Medium, "High", or "Unknown" harvest impact, the effort to locate available higher-quality information is recommended to fill any remaining information gaps for Step 7. For species lacking relevant conservation status assessments in Step 4, Scientific Authorities will need to gather any available information about trade impacts for Step 7. For species with conservation status identified in Step 4 as "Low concern", "intrinsic biological risk" identified as "Low" in Step 5, and harvest impact identified as "Low" in Step 6, it is likely sufficient for Scientific Authorities to use routine verification sources to gather any additional information needed about actual trade impacts to complete Step 7.

Use the **Worksheet for Step 7** to record available information corresponding to each of these factors and the severity of impact indicated.

In some cases, existing management measures may mitigate (reduce the severity of) trade impacts. This information should be noted under the relevant impact factor. This information will be considered in Step 8.

To support the evaluation of appropriate rigour of existing management measures (Step 8), summary lists of "Low", "Medium", "High", and "Unknown" trade impact factors will be transferred to the **Worksheet for Step 8**, Information Evaluation Matrix, Part 1.

 $\rightarrow$  Go to Key Question 7.2.

**Key Question 7.2.** Considering the severity of trade impact indicated for the selected factors, is the indicated overall severity of trade impact on species survival "Low", "Medium", "High", or "Unknown"?

#### **Guidance notes:**

If there is a majority of factors associated with one trade impact severity level in the responses to Key Question 7.1, record that level of impact severity in Worksheet and Draft Report (Step 7).

If there is not a majority of factors associated with one impact severity level, the precautionary response is to record the highest impact severity level indicated by available information harvest impact factors (e.g. "Precautionary Medium" or "Precautionary High").

This response affects the quality of information recommended for Step 8, the overall management rigour required to mitigate (reduce the severity of) the trade impacts identified (Step 8), and the degree of precaution that should be applied to making the NDF (Step 9).

 $\rightarrow$  Go to Step 8.

**Endpoint of Step 7:** Based on the best available information quality, Scientific Authorities determine the severity of impact of legal and illegal trade on the species concerned. An overall ranking of trade impact is used to guide Scientific Authorities to expect greater management rigour for higher severity of trade impact (Step 8), and to use greater precaution in making NDFs for those species with overall higher or unknown severity of trade impact (Step 9)

# **Useful Sources and Examples of Recommended Information Quality**

| All Species / Specimens<br>Requiring a Detailed NDF  | Species with Medium, High,<br>and Unknown Severity of<br>Conservation Concern, Risk, or<br>Impact Identified in Steps 4-6  | Species with High and<br>Unknown Severity of<br>Conservation Concern, Risk, or<br>Impact Identified in Steps 4-6   |
|--|--|--|
| <ul> <li>Routine verifications:</li> <li>Export permit application<br/>(proposed volume or<br/>number of specimens)</li> <li>Export trade history</li> <li>National trade data:<br/>records of current and past<br/>years' trade levels from the<br/>CITES trade database<br/>(http://www.cites.org/eng/<br/>resources/trade.shtml)</li> <li>Internet searches for both<br/>common and scientific<br/>names can give an<br/>indication of demand.</li> </ul> | <ul> <li>Existing qualitative information:</li> <li>Additional information from<br/>the CITES trade database<br/>(http://www.cites.org/eng/r<br/>esources/trade.shtml also<br/>see guide to using the trade<br/>database http://www.unep-<br/>wcmc-<br/>apps.org/citestrade/docs/CI<br/>TESTradeDatabaseGuide_v7<br/>.pdf )</li> <li>Market reports</li> <li>Enforcement reports<br/>(including seizure data)</li> <li>Reports of exports and<br/>imports from other<br/>Parties</li> <li>Field and market surveys</li> <li>Information from traders,<br/>harvesters, wildlife<br/>managers</li> </ul> | <ul> <li>Existing quantitative<br/>information:</li> <li>Quantitative information<br/>on numbers of specimens<br/>exported (CITES trade<br/>database)</li> <li>Trends in volume of<br/>national exports</li> <li>Trends in volume of<br/>domestic trade (if<br/>available)</li> <li>USF&amp;WS LEMIS and EU-<br/>Twix databases (for illegal<br/>trade)</li> </ul> |

# Factors to Consider: Impacts of Trade

The factors and indicators defined in this table use information about the characteristics of trade in the species concerned, and trends in legal and illegal trade to rank trade impact severity: Low, Medium, High, and Unknown. Scientific Authorities can identify and evaluate detrimental impacts of trade to the species concerned by using this table of factors in combination with the **Worksheet for Step 7** 

For most species, information will be available for Factor 1 but may be more difficult to locate for Factor 2. Record available information and unknown factors in the **Worksheet for Step 7**: this record is needed for Step 8 (Evaluate Appropriate Rigour of Existing Management Measures) in preparation for **Step 9 (NDF decision and advice to the CITES Management Authority).** 

| Factor   | Trade impact<br>severity | Indicator  |
|--|--------------------------|--|
| 1. Magnitude<br>and trend<br>of legal<br>trade | Low                      | <ul> <li>Number or volume of specimens in trade is small in relation to abundance of the species (information from Steps 4 and 5)</li> <li>Trade volume / market demand decreasing over time</li> <li>No shortage of material in trade observed</li> </ul> |
|  | Medium                   | • Number or volume of specimens in trade neither small nor large in relation to abundance of the species (Steps 4 and 5)   |

| Factor                              | Trade impact<br>severity                             | Indicator  |
|-------------------------------------|--|--|
|                                     |  | Trade volume / market demand stable or slowly increasing     over time   |
|                                     | High   | <ul> <li>Multiple uses in commercial trade (i.e. the species supplies several products to different types of markets)</li> <li>Trade volume / market demand high in relation to information about abundance of species and part used (Steps 4 and 5)</li> <li>Trade volume / market demand increasing quickly, or decreasing in response to limited resource availability</li> <li>Shortages of material in trade</li> </ul> |
|                                     | Unknown  | Information about this factor is unavailable   |
|                                     | Explanation:   |  |
|                                     |  | siders the characteristics of trade magnitude in relation to harvest me trend (decreasing, stable, or increasing).   |
|                                     | demand. Price  | e increasing or decreasing which could indicate changes in supply or<br>changes might indicate that a decreasing trade volume is due to<br>arce, driving up the price.   |
|                                     | Low  | <ul> <li>Good documentation of domestic and international trade</li> <li>Trade chain transparent</li> <li>Little concern about substitution for a look-alike species</li> <li>Estimated harvest and estimated volume in legal domestic and reported export trade are approximately equal</li> </ul>  |
|                                     | Medium   | <ul> <li>Poor documentation of trade (domestic and international)</li> <li>Trade chain difficult to follow</li> <li>Some concern about substitution for a look-alike species</li> <li>Some concerns about whether estimated harvest and volume in legal domestic and reported export trade are approximately equal</li> </ul>  |
| 2. Magnitude<br>of illegal<br>trade | High   | <ul> <li>Documented illegal trade</li> <li>Little documentation of legal domestic and international trade</li> <li>Trade chain not transparent</li> <li>Great concern about substitution for a look-alike species</li> <li>Quantities legally exported are significantly smaller than quantities reported by importing countries</li> </ul>  |
|                                     | Unknown  | Information about this factor is unavailable   |
|                                     | in proportion t<br>whether illegal<br>whether the su | siders whether the magnitude and trend in legal trade is significant<br>o the abundance of the species, whether known illegal trade exists,<br>trade is significant in proportion to the overall volume of trade, and<br>ibstitution for a look-alike species in trade has a significant influence<br>of concern's survival.   |

# STEP 8 EVALUATE APPROPRIATE RIGOUR OF EXISTING MANAGEMENT MEASURES

# Rationale: why is this step important?

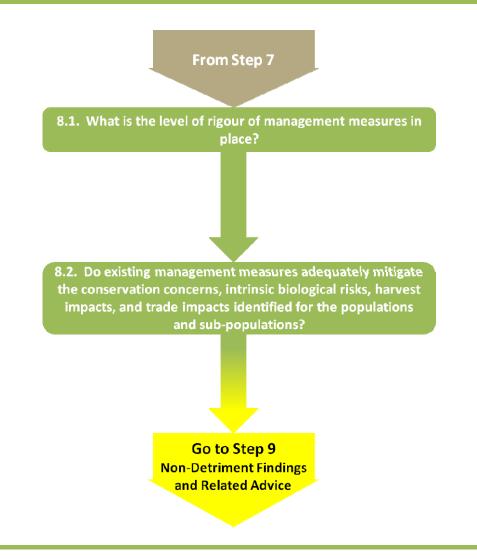
For most wild-harvested perennial plant species included in CITES Appendix II, non-detrimental trade requires the effective implementation of management measures. The level of management rigour needs to be appropriate to mitigate (reduce the severity of) the specific conservation concerns, intrinsic risks, harvest impacts, and trade impacts identified for the species concerned and populations. In many cases the management required may be simple and informal if the resource is well known to the national experts and there is little risk to the survival of the species.

Steps 4-7 of this Guidance have supported Scientific Authorities to rank the species concerned as "Low", "Medium", or "High" for conservation concern, intrinsic biological risk, harvest impact, and trade impact, and to identify the particular factors that contribute to the severity of concern, risk, and impact. Step 8 supports use of available information to evaluate whether the management measures in place have the appropriate level of rigour and are effectively implemented to mitigate (reduce the severity of) the identified conservation concerns, intrinsic biological risks, harvest impacts, and trade impacts.

In some cases, existing management measures may mitigate (reduce the severity of) conservation concerns, harvest impacts, and trade impacts; therefore, it is not possible to consider conservation concern, harvest impact, and trade impact as independent factors in a non-detriment finding process (for example, if existing management measures are appropriate, conservation concerns, harvest impacts, and trade impacts will not be "High"). Management measures in place may have already been identified in Steps 4-7 of this Guidance. Scientific Authorities will need to consider these mitigating effects in evaluating the appropriate rigour of existing management measures in relation to concerns, risks, and impacts in Step 8.

# Key Questions and Decision Path for Step 8:

**Evaluate Appropriate Rigour of Existing Management Measures** 



# **Guidance for Step 8**

**Key Question 8.1.** Considering the characteristics of management measures in place related to conservation concerns, intrinsic biological risks, harvest impacts, and trade impacts, is their level of rigour "Minimal", "Moderate", or "Intense"?

#### **Guidance Notes:**

Response to this Key Question has two parts:

**Part 1:** Using the **Information Evaluation Matrix for Step 8, Part 1** in the **Worksheet for Step 8**, transfer summary information about conservation concerns, intrinsic biological risks, harvest impacts, and trade impacts identified in Steps 4-7. It is not necessary to duplicate detailed

information, but helpful to highlight the relevant information from the previous steps in this **Guidance** and its location in the worksheets for Steps 4-7.

**Part 2:** Referring to **the Factor Table for Step 8** in the **Guidance** document (below), and using the **Information Evaluation Matrix for Step 8**, **Part 2** in the **Worksheet for Step 8**, record summary information about the existing management measures relevant to the severity of conservation concerns, intrinsic biological risks, harvest impacts, and trade impacts identified in Steps 4-7.

Record the information sources used in the Worksheet for Step 8, Key Question 8.1.

**Level of Management Rigour:** Characteristics that indicate the rigour of management measures related to severity of conservation concerns, intrinsic biological risks, harvest impacts, and trade impacts, are elaborated below in the table **Factors to Consider: Management Measures.** 

**Recommended information quality**: For species identified in Steps 4-7 as "Low" severity of conservation concern, intrinsic biological risk, harvest impact, and trade impact, this **Guidance** considers it sufficient for Scientific Authorities to use routine verification sources to gather any additional information needed about management measures in place to complete Step 8. For species identified in Steps 4-7 as "Medium", "High", or "Unknown" severity of conservation concern, intrinsic biological risk, harvest impact, or trade impact, the **Guidance** considers the effort to consult available higher-quality information recommended to complete Step 8.

Sources consulted for Steps 4-7 may contain information about management measures. Sources should be noted in the **Worksheet for Step 8**, **Key Question 8.1**, and the relevant information about management measures in place should be summarized in the **Worksheet for Step 8**, **Information Evaluation Matrix for Step 8**, **Part 2**.

It may be necessary to refer back to the completed worksheets for Steps 4-7 and the Worksheet for Step 8 to complete responses to Key Question 8.1.

 $\rightarrow$ Go to Key Question 8.2

**Key Question 8.2.** Do existing management measures adequately mitigate (reduce the severity of) the conservation concerns, intrinsic biological risks, harvest impacts and trade impacts identified for the populations and sub-populations of the species concerned affected by the proposed trade?

#### **Guidance notes:**

Use the **Worksheet for Step 8, Information Evaluation Matrix for Step 8, Part 3** to evaluate whether management measures in place are appropriately rigorous to reduce the severity of concern, risk, and impact, based on the following conditions for appropriate management rigour:

- a) Management measures in place address the type and geographic scope of identified concerns, risks, and impacts.
- b) Management measures in place have at minimum the appropriate level of rigour required to reduce the severity of identified concerns, risks, and impacts.
- c) There is evidence that the existing management measures are effectively implemented to mitigate (reduce the severity of) the identified concerns, risks and impacts.
- d) Management measures in place are sufficiently precautionary to address unknown concerns, risks, and impacts.

This Guidance treats "unknown" concern, risk, impact as equal to a "high" level of severity, requiring intense management rigour.

Taking the **Guidance** into consideration, make an overall judgement of whether rigour of management measures in place are appropriate to the severity of conservation concerns, intrinsic biological risks, harvest impacts, and trade impacts identified,

Identify and record gaps between management measures required and in place.

 $\rightarrow$  Go to Step 9: Decision 9.8

**Example:** A species may be slow growing and produce few viable seeds (therefore identified as "high severity of intrinsic risk" for those factors in Step 5. If wild collection targets fruits of mature plants, this would be non-lethal, but potentially have a high impact on the targeted populations by selectively targeting a limited resource important for population replacement. The management measures in place would need to consider the minimum number or proportion of fruits that can be harvested without reducing the viability of the harvested population(s), and have a system in place to monitor the intensity and longer-term impacts of harvest.

**Endpoint of Step 8:** Based on available information, Scientific Authorities identify the level of rigour of management measures in place for the target species and populations, and evaluate whether these are appropriate and effective to mitigate (reduce the severity of) the conservation concerns, intrinsic biological risks, harvest impacts, and trade impacts identified in Steps 4-7.

| All Species / Specimens<br>Requiring a Detailed NDF   | Species with Medium, High,<br>and Unknown Severity of<br>Concern, Risk, or Impact<br>Identified in Steps 4-7  | Species with High and<br>Unknown Severity of Concern,<br>Risk, or Impact Identified in<br>Steps 4-7  |
|---|---|--|
| <ul> <li>Routine verifications:</li> <li>Export permit application</li> <li>Conservation status<br/>assessments specifying<br/>existing management</li> <li>Information on existing<br/>quotas (and the basis for<br/>setting them), monitoring<br/>of harvest and trade levels<br/>and impacts, enforcement</li> <li>National legislation<br/>(conservation, harvest,<br/>trade of species concerned)</li> </ul> | <ul> <li>Existing qualitative<br/>information:</li> <li>Approved local / national /<br/>state / provincial<br/>management plan(s)</li> <li>Interviews with harvesters,<br/>traders, resource<br/>managers, enforcement<br/>officers, and other<br/>stakeholders along the<br/>supply chain</li> <li>Harvester instructions,<br/>including harvest practices,<br/>impact mitigation<br/>measures, volume and<br/>quality controls</li> </ul> | <ul> <li>Existing quantitative<br/>information:</li> <li>GIS layers of harvesting<br/>areas and land tenure</li> <li>Quantitative monitoring in<br/>protected and harvest<br/>areas</li> <li>Quantitative monitoring of<br/>domestic and export trade</li> <li>Quantitative off-take<br/>thresholds (e.g., estimates<br/>of maximum sustainable<br/>yield, minimum viable -<br/>population)</li> </ul> |

#### **Useful Sources and Examples of Recommended Information Quality**

Factors to Consider: Existing Management Measures

existing management procedures for the target species and populations as "Uncertain", "Minimal", "Moderate" or "Intense" using this table in combination expected or necessary that management measures in place will have all of the characteristics outlined in this table. Scientific Authorities can evaluate the measures appropriate for "Low", "Medium" and "High" levels of conservation concern, intrinsic biological risk, harvest impact, and trade impact. It is not The factors and indicators defined in this table rank management procedures relevant for conservation concerns, intrinsic biological risk factors, harvest impacts, and trade impacts according to rigour (complexity, accuracy, precision). These should be considered as examples of the types of management with Worksheet for Step 8 Part 3, and then evaluate whether the existing management measures are appropriate in Worksheet for Step 8, Part 4.

| Level of<br>existing<br>management<br>rigour | Management of conservation<br>concerns<br>(Step 4)   | Management of intrinsic<br>biological risks<br>(Step 5)  | Management of wild harvest<br>impacts<br>(Step 6)   | Management of trade<br>impacts<br>(Step 7)  |
|--|--|--|---|---|
| Uncertain                                    | <ul> <li>No information available<br/>about management system<br/>or control measures relating<br/>to conservation concerns<br/>for the target species or<br/>populations</li> </ul>                               | <ul> <li>No information available<br/>about management system<br/>or control measures relating<br/>to intrinsic biological risks<br/>for the target species or<br/>populations</li> </ul>  | <ul> <li>No information available about<br/>management system or control<br/>measures relating to harvest<br/>impacts on the target species<br/>or populations</li> </ul>   | <ul> <li>No information available<br/>about management<br/>system or control<br/>measures relating to<br/>trade impacts (domestic<br/>or international) on the<br/>target species or<br/>specimens</li> </ul> |
| Minimal                                      | <ul> <li>Proportion of the species' natural range or population that is in a protected area none or small (&lt;5%)</li> <li>No or few <i>ex situ</i> collections (seeds, whole plants, other germplasm)</li> </ul> | <ul> <li>Informal (usually verbal)<br/>harvest guidelines and<br/>controls describing<br/>accepted practices</li> <li>Good practices defined as<br/>general guidelines ("rules of<br/>thumb")</li> <li>Multiple conflicting uses<br/>with cumulative harvests<br/>(e.g., several groups of<br/>harvesters competing for<br/>the same plant parts in the</li> </ul> | <ul> <li>Informal (usually verbal)<br/>harvest guidelines and controls<br/>describing accepted practices<br/>Good practices defined as<br/>general guidelines ("rules of<br/>thumb")</li> <li>Multiple conflicting uses with<br/>cumulative harvests (e.g.,<br/>several groups of harvesters<br/>competing for the same plant<br/>parts in the same target<br/>population)</li> </ul> | <ul> <li>Qualitative monitoring of<br/>trend of regulated and<br/>unregulated trade<br/>(increasing, stable, or<br/>decreasing)</li> </ul>  |

| Level of                         |     | :  |   |   | -  |
|----------------------------------|-----|--|---|---|--|
| existing<br>management<br>rigour |     | Management of conservation<br>concerns<br>(Step 4)   | Management of intrinsic<br>biological risks<br>(Step 5)   | Management of wild harvest<br>impacts<br>(Step 6)   | Management of trade<br>impacts<br>(Step 7)   |
|                                  |     |  | <ul> <li>same target population)</li> <li>Local control over access to<br/>and use of harvest area<br/>uncertain or weak (open<br/>access)</li> </ul> | <ul> <li>Local control over access to<br/>and use of harvest area<br/>uncertain or weak (open<br/>access)</li> </ul>                    |  |
|                                  | • • | National conservation<br>status assessment exists  | Local management with<br>clearly defined harvest  | ΰĘ  | <ul> <li>Some points in chain of<br/>custody known and</li> </ul>  |
|                                  | •   | Proportion of species<br>natural range or population<br>that is in a protected area 5-     | controls (see examples<br>under Step 6 column at<br>right)  | <ul> <li>Maximum / minimum age</li> <li>or size classes restrictions</li> <li>o Harvest seasons</li> </ul>                              | <ul> <li>Qualitative indicators of<br/>changes in supply and</li> </ul>  |
|                                  | •   | 15%<br>Monitoring and qualitative<br>documentation of harvest in                           | <ul> <li>Monitoring of harvest<br/>controls</li> </ul>  | <ul> <li>Maximum harvest quantity<br/>(often expressed as a<br/>proportion of available</li> </ul>                                      | <ul> <li>demand (both domestic<br/>and international)</li> <li>Qualitative indicators of</li> </ul>                              |
| Moderate                         | •   | protected areas<br>Documented <i>ex situ</i><br>collections of seed, other                 |   | plant parts / individuals)<br>O Harvest frequency<br>O Number of harvesters (per  | scale and trend of trade<br>(domestic and<br>international)  |
|                                  |     | germplasm or whole plants<br>for conservation purposes                                     |   | <ul> <li>season)</li> <li>Type and methods of use</li> <li>of harvest equipment</li> <li>Monitoring of harvest controls</li> </ul>      | <ul> <li>Qualitative indictors of regulated and unregulated trade</li> <li>Precautionary (limited data) export quotas</li> </ul> |
| Intense                          | •   | National and global<br>conservation status<br>assessment regularly<br>reviewed and updated | <ul> <li>National and local<br/>management plans mitigate<br/>(reduce the severity of) the<br/>intrinsic biological risks</li> </ul>                  | <ul> <li>Harvest guidelines and controls<br/>established based on<br/>estimated quantities of<br/>regulated (managed) versus</li> </ul> | <ul> <li>Export quota system<br/>based on biologically<br/>derived local and<br/>national data [a process</li> </ul>             |
|                                  | •   | National and local<br>management plans mitigate<br>(reduce the severity of)                | <ul> <li>Harvest guidelines and<br/>controls established based<br/>on estimated quantities of</li> </ul>  | <ul> <li>unregulated (unmanaged including illegal) harvest</li> <li>Approved and coordinated</li> </ul>                                 | equivalent to making<br>NDFs]; annually<br>reviewed; may specify   |

| Level of<br>existing<br>management<br>rigour | Management of conservation<br>concerns<br>(Step 4)           | Management of intrinsic<br>biological risks<br>(Step 5) | Management of wild harvest<br>impacts<br>(Step 6)              | Management of trade<br>impacts<br>(Step 7)                       |
|--|--|---|--|--|
| •  | conservation concerns<br>Aim of the management               | regulated (managed) versus<br>unregulated (unmanaged    | national and local (site specific)<br>harvest management plans | <ul> <li>product types</li> <li>Chain of custody well</li> </ul> |
|  | plan is conservation benefit                                 | including illegal) harvest                              | with clear monitoring  | documented   |
| •  | Proportion of species  | Access to the harvest area                              | ē  | Quantitative indicators of                                       |
|  | natural range or population<br>that is in a protected area > | defined, monitored and<br>enforced by a recognized      | o Maintaining narvest<br>records                               | changes in supply and<br>demand (hoth domestic                   |
|  | 15%  | authority (e.g.: a local                                | <ul> <li>Documenting harvest</li> </ul>                        | and international)   |
| •  | Quantitative monitoring of                                   | community, private                                      | practice   | Quantitative indicators of                                       |
|  | harvest in protected areas                                   | landowner, government                                   | <ul> <li>Resource inventory</li> </ul>                         | scale and trend of trade   |
| •  | Harvest practices specify                                    | agency responsible for                                  | and yield data   | (domestic and  |
|  | restoration measures (e.g.,                                  | managing and regulating                                 | <ul> <li>Regeneration data</li> </ul>                          | international)   |
|  | planting seed when whole                                     | the harvest).   | <ul> <li>Management approach is</li> </ul>                     | Quantitative indicators  |
|  | plant is removed)  |   | adaptive, e.g.:  | estimates of regulated /   |
| •  | <i>Ex situ</i> collections which,                            |   | <ul> <li>Regular review of</li> </ul>                          | unregulated trade  |
|  | <i>inter alia</i> , take genetic                             |   | harvest records  |  |
|  | diversity into account                                       |   | <ul> <li>Regular harvest impact</li> </ul>                     |  |
| •  | Individuals protected <i>in situ</i>                         |   | monitoring   |  |
|  | to provide seed stock for                                    |   | <ul> <li>Regular adjustment of</li> </ul>                      |  |
|  | restoration purposes   |   | harvest instructions   |  |
| •  | Restoration, alleviation or                                  |   | <ul> <li>Harvest restrictions (including</li> </ul>            |  |
|  | re-introduction plans exist /                                |   | quotas) based on research and                                  |  |
|  | are being implemented  |   | monitoring results, e.g.:                                      |  |
| •  | Incentives for species and                                   |   | <ul> <li>Estimated minimum</li> </ul>                          |  |
|  | habitat conservation   |   | viable population  |  |
|  | provided by wild-harvesting                                  |   | <ul> <li>Maximum sustainable</li> </ul>                        |  |
|  | (e.g., controlled and  |   | harvest quantity   |  |
|  | managed wild harvest   |   | <ul> <li>Proportion of mature,</li> </ul>                      |  |
|  | reduces illegal harvest and                                  |   | reproducing individuals  |  |
|  | trade, or harvesters   |   | to be retained   |  |

| Level of<br>existing<br>management | Management of conservation<br>concerns<br>(Step 4) | Management of intrinsic<br>biological risks<br>(Step 5) | Management of wild harvest<br>impacts<br>(Step 6)            | Management of trade<br>impacts<br>(Step 7) |
|------------------------------------|--|---|--|--|
| Inogin                             | contribute to enforcement                          |   | Periods of allowed harvest                                   |  |
|                                    | of controlled access to the<br>collection area)    |   | determined using reliable and<br>practical indicators (e.g., |  |
|                                    | Restoration, alleviation, or                       |   | seasonality, precipitation                                   |  |
|                                    | reintroduction plans or                            |   | cycles, flowering and fruiting                               |  |
|                                    | measures exist / are being                         |   | times) and based on  |  |
|                                    | implemented (e.g., planting                        |   | information about the  |  |
|                                    | seed when whole plant is                           |   | reproductive cycles of target                                |  |
|                                    | removed)   |   | species.   |  |
|                                    |  |   | <ul> <li>Demographic assessments (e.g.</li> </ul>            |  |
|                                    |  |   | size or age-class distributions)                             |  |
|                                    |  |   | use reliable and practical data                              |  |
|                                    |  |   | (e.g., plant diameter / DBH,                                 |  |
|                                    |  |   | height, fruiting and flowering,                              |  |
|                                    |  |   | local harvesters' knowledge).                                |  |
|                                    |  |   | <ul> <li>Access to the harvest area</li> </ul>               |  |
|                                    |  |   | defined, monitored and                                       |  |
|                                    |  |   | enforced by a recognized                                     |  |
|                                    |  |   | authority (e.g.: a local                                     |  |
|                                    |  |   | community, private landowner,                                |  |
|                                    |  |   | government agency  |  |
|                                    |  |   | responsible for managing and                                 |  |
|                                    |  |   | regulating the harvest).                                     |  |

# STEP 9 Non-Detriment Finding and Related Advice

# Rationale: why is this step important?

Steps 1-8 of this Guidance have been structured to guide Scientific Authorities through a series of Key Questions and Decision Paths to make "a science-based assessment that verifies whether a proposed export is detrimental to the survival of that species".<sup>6</sup>

These steps and the related guidance support various outcomes, depending on:

- (Step 1) whether there are concerns about specimen identification
- (Step 2) whether the specimen(s) clearly meet all requirements for artificial propagation according to *Res. Conf. 11.11 (Rev. CoP15)*
- (Step 3) whether the specimens can be excluded from a detailed NDF by legislation banning export, CITES listing annotations, or compliance with a previously made, science-based NDF
- (Step 8) whether existing management measures adequately mitigate (reduce the severity of) conservation concerns, intrinsic biological risks, harvest impacts, and trade impacts identified in Steps 4-7.

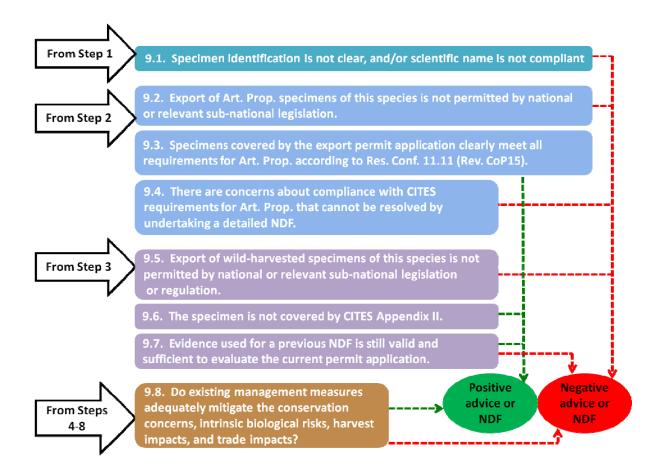
This Guidance additionally supports Scientific Authorities to gather, evaluate, and document relevant information for which the data quality is "proportionate to the vulnerability of the species concerned".<sup>7</sup>

The task remaining for the Scientific Authority is to make a positive or negative NDF or related decision, and to advise the Management Authority whether to allow the proposed export of specimens based on the outcome of the previous steps of this Guidance.

<sup>7</sup> Ibid.

<sup>&</sup>lt;sup>6</sup> Resolution Conf. 16.7, Non-detriment findings [http://www.cites.org/eng/res/16/16-07.php]

# Decisions for Step 9 Non-Detriment Findings and Related Decisions



# **Guidance for Step 9**

#### Decision 9.1

The outcome of Step 1, Key Question 1.1: The Scientific Authority is not confident that the plant/specimen concerned has been correctly identified, and that the scientific name used is compliant with the appropriate CITES Standard.

#### **Guidance notes:**

Without a clear taxonomic identification (i.e. the naming of the species is in accordance with the adopted CITES references) of the specimens involved, the Scientific Authority may be unable to confidently apply species-related information required to determine whether the proposed trade will not be detrimental to the survival of the species.

**Information sources**: Worksheet for Step 1, Responses and outcomes for Key Question 1.1; Guidance for Key Question 1.1.

The Scientific Authority's advice supported by this Guidance is  $\rightarrow$ Negative NDF

Concerns over the species' identity were identified by the Scientific Authority and were not easily corrected or resolved by consultation with the Nomenclature specialist of the Plants Committee or the Management Authority. Record the justification for this finding in the **Worksheet for Step 9, Outcome 9.1.** 

If the Scientific Authority decides to make a positive NDF, the basis for the finding should be documented.

#### Decision 9.2

The outcome of Step 2, Key Question 2.2 is: Export of artificially propagated specimens of this species is not permitted by national or relevant sub-national legislation

#### Guidance notes:

Advice of the Scientific Authority must comply with national or relevant sub-national legislation.

**Information sources**: Worksheet for Step 2, Responses and outcomes for Key Question 2.2; Guidance for Key Question 2.2.

The Scientific Authority's advice to the Management Authority, supported by this Guidance, is  $\rightarrow$ Negative decision: Advise the MA that NDF cannot be made.

The Scientific Authority may refer to the Management Authority to investigate or to the responsible authority for enforcement.

Record the basis for the decision in the **Worksheet for Step 9, Outcome 9.2** or refer to the response in the Worksheet for Step 2, Key Question 2.2.

If the Scientific Authority advises a positive decision (approval of the export permit), the basis for this advice should be documented.

#### Decision 9.3

The outcome of Step 2, Key Question 2.3 is: Specimens covered by the export permit application clearly meet all requirements for artificial propagation according to *Res. Conf.* 11.11 (*Rev. CoP15*)

#### Guidance notes:

A NDF is not required. Inform Management Authority that an CITES NDF and export permit are not required.

**Information sources**: Worksheet for Step 2, Responses and outcomes for Key Question 2.3; Guidance for Key Question 2.3.

The Scientific Authority's advice to the Management Authority, supported by this Guidance, is  $\rightarrow$  Approve export permit

Record decision in the Worksheet for Step 9, Outcome 9.3.

#### Decision 9.4

The outcome of Step 2, Key Question 2.4 is: There are concerns about compliance of the specimens with CITES requirements for artificial propagation that cannot be resolved by Scientific Authority by undertaking a detailed NDF

#### **Guidance notes:**

The Scientific Authority may be unable to state with confidence that the export of artificially propagated specimens complies with *Res. Conf. 11.11 (Rev. CoP15)* and will not have a detrimental impact on the wild population.

**Information sources**: Worksheet for Step 2, Responses and outcomes for Key Question 2.4; Guidance for Key Question 2.4.

The Scientific Authority's decision supported by this Guidance is  $\rightarrow$  Negative NDF

The Scientific Authority may refer to the Management Authority to investigate or to the responsible authority for enforcement.

Record decision in the Worksheet for Step 9, Outcome 9.4.

If the Scientific Authority decides to make a positive NDF, the basis for the decision should be documented.

#### **Decision 9.5**

The outcome of Step 3, Key Question 3.1 is: Export of wild-harvested specimens of this species is not permitted by national or relevant sub-national legislation or regulation

#### **Guidance notes:**

Advice of the Scientific Authority must comply with national or relevant sub-regional legislation.

**Information sources**: Worksheet for Step 3, Responses and outcomes for Key Question 3.1; Guidance for Key Question 3.1.

The Scientific Authority's advice to the Management Authority, supported by this Guidance, is  $\rightarrow$  Deny export permit

The Scientific Authority may refer to the Management Authority to investigate or to the responsible authority for enforcement.

Record decision in the Worksheet for Step 9, Outcome 9.5.

#### **Decision 9.6**

The outcome of Step 3, Key Question 3.2 is: The specimen is not covered by CITES Appendix II

#### **Guidance notes:**

A NDF is not required.

**Information sources**: Worksheet for Step 3, Responses and outcomes for Key Question 3.2; Guidance for Key Question 3.2.

The Scientific Authority's advice to the Management Authority, supported by this Guidance, is  $\rightarrow$  CITES Export permit is not required

Record decision in the Worksheet for Step 9, Outcome 9.6.

#### Decision 9.7

The outcome of Step 3, Key Question 3.3 is: Science used for a previous NDF is still valid and sufficient to evaluate the current export permit application

#### **Guidance notes:**

If there is a standing NDF or a national quota that has been established based on an NDF, a new NDF may not be required.

**Information sources**: Worksheet for Step 3, Responses and outcomes for Key Question 3.3; Guidance for Key Question 3.3.

The Scientific Authority's advice to the Management Authority, supported by this Guidance, is  $\rightarrow$  Positive NDF if the proposed export is within the limits defined by the previous NDF

 $\rightarrow$ Negative NDF if the proposed export is not within the limits defined by the previous NDF

Record decision in the Worksheet for Step 9, Outcome 9.7.

#### **Decision 9.8**

Step 8, Key Question 8.2 is: Do existing management measures adequately mitigate (reduce the severity of) conservation concerns, intrinsic biological risks, harvest impacts, and trade impacts identified for the populations and sub-populations of the target species affected by the proposed trade?

#### **Guidance notes:**

For species requiring a detailed NDF, the Key Questions and Decision Paths in Steps 4-7 have supported evaluation of conservation concerns, intrinsic biological risks, harvest impacts, and trade impacts and their severity, using information with a data quality recommended for the severity of concerns, risks, and impacts. Key Questions and the Decision Path for Step 8 have supported identification of management measures in place that are relevant to the identified concerns, risks, and impacts, and evaluation of whether existing management measures are sufficiently rigorous and effective to mitigate (reduce the severity of) the concerns, risks, and impacts identified.

**Information sources**: Worksheet for Step 8, Responses and outcomes for Key Question 8.2; Guidance for Key Question 8.2.

The Scientific Authority's decision supported by this Guidance is

→Positive NDF if the evaluation of available information indicates "Yes", management measures in place are sufficiently rigorous and effective, or "Yes" with advice on key management gaps identified in the Worksheet for Step 8, Key Question 8.2, to be defined in the NDF.

→Negative NDF if the evaluation of available information indicates "No or Uncertain", management measures in place are not sufficiently rigorous and effective

Record decision in the Worksheet for Step 9, Outcome 9.8.

**Endpoint of Step 9:** Scientific Authorities make science-based positive or negative NDFs, or other relevant decisions concerning the proposed export of specimens, guided by the outcome of Steps 1-8 of this Guidance. NDFs are justified by evaluating whether the existing management procedures are appropriate and effective to mitigate (reduce the severity of) the identified conservation concerns, intrinsic biological risks, wild harvest impacts, and trade impacts. If there is insufficient information to enable the Scientific Authority to determine with confidence that the proposed trade will not be detrimental to the survival of the population or species, the precautionary approach supports a negative NDF.

Quality of information gathered and evaluated (and the associated time and effort of the Scientific Authority) to support the NDF and related advice is appropriate to the severity of conservation concerns, intrinsic biological risks, harvest impacts, and trade impacts identified.

In accordance with *Res. Conf. 10.3*, paragraph j. Scientific Authorities may define any permit adjustments, qualification, precautions, or information gaps that should be communicated to the CITES Management Authority.

# Annex

# **Consolidated Worksheets and Draft Report Format**

A download of this Annex in MS Word format is available at http://www.bfn.de/0302\_wa.html.

#### HOW TO USE THESE WORKSHEETS

The Worksheets for Steps 1-9 are intended to assist Scientific Authorities to document the basis for a non-detriment finding and the information sources used. Each Worksheet is designed to provide a record of responses to the Key Questions for each of the nine Steps outlined in the companion document *CITES Non-Detriment Findings: Guidance for Perennial Plants*. In the absence of a preferred NDF report format, Scientific Authorities may find the consolidated worksheets helpful as a draft report format for the NDF and related advice to the CITES Management Authority.

#### **NDF** INFORMATION PAGE

Species name:

(Genus and species, sub-species, or botanical variety as appropriate)

Trade name(s) or synonyms found on permit application:

Permit application reference number:

Completion date of NDF:

Contact / Author(s) of NDF:

**INFORMATION SOURCES CONSULTED** 

This table can be used to keep a detailed record of information sources consulted to make the NDF. This record will be helpful in compiling and justifying the NDF (Steps 1-9).

# Level of confidence in information source

- High: up-to-date, directly relevant to the species concerned, published and peer-reviewed; reference recognized by CITES
- Medium: somewhat dated, indirectly relevant to the species concerned, unpublished or not peer-reviewed •
- Low: out-of-date, less relevant to the species concerned

| Level of confidence<br>in source             | [High, medium, low]  |  |  |  |  |
|--|--|--|--|--|--|
| Relevant Steps                               | [Steps to which this<br>source contributed<br>information]   |  |  |  |  |
| Source (Full reference)                      | [See Useful Sources and Examples of Recommended Information Quality<br>proposed in Guidance for Steps 1-9] |  |  |  |  |
| Citation used in<br>Worksheets for Steps 1-9 | [Number, author & date, or<br>alternative preferred<br>format]   |  |  |  |  |

| Information sources used<br>[Record number or citation from<br>Information Sources Consulted] |  |  |   | t a negative NDF if species-based<br>e survival of the species.   |
|---|--|--|---|---|
| Responses and outcomes  | Refer to Guidance for Step 1         Yes <ul> <li>Conditions a and b are met OR the Scientific Authority has corrected a simple error or out-dated name and taxonomic concerns have been resolved</li> <li>Describe concerns or error(s) resolved below</li> <li>Go to Step 2</li> <li>No</li> </ul> | <ul> <li>Conductions a drip of the not met</li> <li>Concerns cannot be resolved by the Scientific Authority or referral to the Nomenclature Specialist of the CITES Plants Committee</li> <li>Committee</li> <li>Concerns remain over the species or clear identification of specimens → Go to Step 9: Decision 9.1</li> </ul> | <b>Concerns about clear identification</b> (including concerns to be referred to the Management Authority or to the responsible authority for enforcement): | <b>Endpoint of Step 1</b> : Scientific Authorities identify concerns about taxonomic clarity and stability that may support a negative NDF if species-based information cannot be confidently applied to determine whether the proposed trade will not be detrimental to the survival of the species. |
| Key questions for Step 1  | 1.1 Is the Scientific Authority<br>confident that the plant/specimen<br>concerned has been correctly<br>identified, and, is the scientific<br>name used compliant with the<br>appropriate CITES Standard?  |  |   | <b>Endpoint of Step 1:</b> Scientific Authorities identify concern information cannot be confidently applied to determine w   |

WORKSHEET FOR STEP 1. REVIEW SPECIMEN IDENTIFICATION

| Key questions for Step 2   | Responses and outcomes  | Information sources used  |
|--|---|---|
|  |   | [Record number or citation from<br>Information Sources Consulted] |
| 2.1 Is the permit application for artificially propagated specimens?   | <ul> <li>Refer to Guidance for Step 2</li> <li>Yes</li> <li>→ Go to Key Question 2.2</li> <li>→ Go to Key Question 2.2</li> <li>No</li> <li>Describe reasons for treating specimens as wild-harvested, if not declared as wild-harvested</li> <li>→ Go to Step 3</li> </ul>   | Export permit application   |
| 2.2 Is the export of artificially<br>propagated specimens of this<br>species permitted by national or<br>relevant sub-national legislation?  | <ul> <li>Refer to Guidance for Step 2</li> <li>Yes</li> <li>Yes</li> <li>Go to Key Question 2.3</li> <li>No</li> <li>Describe relevant legislation below</li> <li>Go to Step 9: Decision 9.2</li> <li>Relevant legislation (including concerns referred to the Nomenclature Specialist of the CITES Plants Committee):</li> </ul> |   |
| <ul> <li>2.3 Is specimens covered by the export permit application clearly meet all requirements for artificial propagation according to Res. Conf. 11.11 (Rev. CoP15)?</li> </ul> | Refer to Guidance for Step 2<br>Yes<br>• Requirements a and b are met<br>• Describe requirements met below<br>→ Go to Step 9: Decision 9.3<br>No<br>• Describe unmet requirements in this column<br>→ Go to Key Question 2.4  |   |

WORKSHEET FOR STEP 2. REVIEW COMPLIANCE WITH ART. PROP. REQUIREMENTS

| Kev auestions for Step 2   | Responses and outcomes  | Information sources used  |
|--|---|---|
|  |   | [Record number or citation from<br>Information Sources Consulted] |
|  | Requirements met for artificial propagation:  |   |
|  | Unmet requirements for artificial propagation:  |   |
| 2.4 Are there concerns about<br>compliance of the specimens<br>with CITES requirements for<br>artificial propagation that cannot<br>be resolved by Scientific<br>Authority by undertaking a<br>detailed NDF? | <ul> <li>Refer to Guidance for Step 2</li> <li>Yes</li> <li>Describe concerns below</li> <li>Go to Step 9: Decision 9.4</li> <li>Go to Step 9: Decision 9.4</li> <li>No</li> <li>Describe concerns to be addressed in a detailed NDF below</li> <li>Go to Step 3</li> <li>Go to Step 3</li> <li>Concerns about compliance of specimens with CITES requirements for artificial propagation (if not already included above for Key Question 2.3, and including concerns to be referred to the Management Authority or to the responsible authority for enforcement):</li> </ul> |   |
| <b>Endpoint of Step 2:</b> Scientific Authorities make an initial d  | Endpoint of Step 2: Scientific Authorities make an initial decision about whether the specimens covered by the export permit application meet the   | sport permit application meet the                                 |

Convention's requirements for artificial propagation, enabling issue of an export permit, whether a detailed NDF is required to investigate concerns about non-compliance and detrimental effects on wild populations, or whether concerns about non-compliance require a negative NDF and referral to the Management Authority or the responsible authority for enforcement.

| Key questions for Step 3  | Responses and outcomes   | Information sources used<br>[Record number or citation from<br>Information Sources Consulted] |
|---|--|---|
| <ol> <li>Is the export of wild-harvested<br/>specimens of this species permitted<br/>by national or relevant sub-national<br/>legislation or regulation?</li> </ol> | <ul> <li>Refer to Guidance for Step 3</li> <li>Yes</li> <li>Describe legislation or regulation and its relevance below</li> <li>→ Go to Key Question 3.2</li> <li>No</li> <li>Describe relevant legislation or regulation below</li> <li>◆ Go to Step 9: Decision 9.5</li> </ul> Relevant national or relevant sub-national legislation or regulation  |   |
|   | the responsible authority for enforcement):  |   |
| 3.2. Is the specimen covered by CITES<br>Appendix II?   | <ul> <li>Refer to Guidance for Step 3</li> <li>Yes</li> <li>→ Go Key Question 3.3</li> <li>→ Go Key Question 3.3</li> <li>→ In No</li> <li>- Describe the reason for exclusion of the specimen from CITES Appendix II (e.g. the relevant ## annotation) in this column</li> <li>→ Go to Step 9: Decision 9.6</li> <li>Reason for exclusion of the specimen from CITES Appendix II (and information for the Management Authority that an NDF and CITES export permit are not required)</li> </ul> |   |

WORKSHEET FOR STEP 3. REVIEW RELEVANT EXCLUSIONS AND PREVIOUSLY-MADE NDFS

|   |   | Information sources used             |
|---|---|--------------------------------------|
| Key questions for Step 3                  | Responses and outcomes  | [Record number or citation from      |
|   |   | Information Sources Consulted]       |
| 3.3. Has the Scientific Authority         | Refer to Guidance for Step 3  |                                      |
| previously made a science-based NDF       |   |                                      |
| for this species that is still valid and  | □ Yes   |                                      |
| sufficient to evaluate the current        | <ul> <li>Describe previously-made NDFs below</li> </ul>   |                                      |
| export permit application?                | $\rightarrow$ Go to Step 9: Decision 9.7  |                                      |
|   | ON D  |                                      |
|   | <ul> <li>Record any reasons that evidence used for a previous NDF is</li> </ul>   |                                      |
|   | not valid and sufficient to evaluate the current permit   |                                      |
|   | application below   |                                      |
|   | $\rightarrow$ Go to Step 4  |                                      |
|   |   |                                      |
|   | Previously-made NDF:  |                                      |
|   |   |                                      |
|   |   |                                      |
|   |   |                                      |
|   |   |                                      |
| Endnoint of Sten 3. Scientific Authoritie | Endnoint of Sten 3. Scientific Authorities may not need to undertake a detailed NDE if export of the specimens involved is hanned by pational or sub- | volved is hanned hy national or sub- |

Endpoint of Step 3: Scientific Authorities may not need to undertake a detailed NDF if export of the specimens involved is banned by national or sub-national legislation, if the specimens are not covered by CITES Appendix II or if the export permit application is consistent with previous science-based findings.

| Key questions for Step 4   | Refer to Guidance for Step 4   | Severity of<br>Conservation<br>Concern    | Information sources used<br>[Record number or citation from<br>Information Sources Consulted] |
|--|--|---|---|
| status of the species been<br>status of the species been<br>assessed at any geographic<br>scope that includes the<br>national or sub-national<br>population(s) within the<br>range State undertaking | Note to durative for step 4<br>No<br>Although not directly relevant to the NDF, it may be useful to note below any<br>existing conservation status assessments that exclude the national or sub-national<br>populations.<br>$\rightarrow$ Go to Step 5 | oote below any<br>onal or sub-national    |   |
| the NDF?   | <ul> <li>Yes         <ul> <li>List any relevant national or sub-national, regional, or global conservation status assessments below.</li> <li>Go to Key Question 4.2</li> </ul> </li> </ul>  | bal conservation                          |   |
|  | Existing conservation status assessments:  |   |   |
| 4.2. Considering the identified<br>threats and other criteria<br>contributing to existing  | Refer to the <b>Factor Table for Step 4</b> in the Guidance document<br>Severity of conservation concern:  | Low<br>Medium                             |   |
| conservation status<br>assessments relevant to<br>the national and sub-<br>national population(s) of   | <ul> <li>If "Low", "Medium", or "High":</li> <li>Record conservation status (category) assessed and relevant criteria contributing to the assessment:</li> </ul>   | <ul> <li>High</li> <li>Unknown</li> </ul> |   |
| the species, what is the<br>indicated severity and<br>scope of conservation<br>concern?  | <ul><li>If "Unknown" is selected for an existing assessment:</li><li>Record the reason(s) for this selection:</li></ul>  |   |   |

# WORKSHEET FOR STEP 4. EVALUATE CONSERVATION CONCERN

|   |  | Severity of                                  | Information sources used  |
|---|--|--|---|
| Key questions for Step 4                                  | Responses and outcomes   | Concern                                      | [Record number or citation from<br>Information Sources Consulted] |
|   | Identified Threats and Scope of conservation concern   | None<br>Local                                |   |
|   | <ul> <li>According to the concerts, and marcage the scope if<br/>information is available in existing conservation status<br/>assessments.</li> </ul>                                      | Global<br>Unknown                            |   |
|   | Record harvest threats identified in the Worksheet for     Step 6: 6.1   |  |   |
|   | <ul> <li>Record trade threats identified in the Worksheet for<br/>Step 7: 7.1</li> </ul>   |  |   |
|   | <ul> <li>Record information about management measures in<br/>place in the Worksheet for Step 8: 8.1</li> </ul>   |  |   |
|   | [Threat/scope]:  |  |   |
|   |  |  |   |
|   | <ul> <li>To support the evaluation of appropriate rigour of existing management measures<br/>(Step 8): In the Worksheet for Step 8, Information Evaluation Matrix, Part 1, list</li> </ul> | anagement measures<br>n Matrix, Part 1, list |   |
|   | or summarize the threats (and their scope) identified related to "Low", "Meaium",<br>"High", and "Unknown" severity of conservation concern  | to "Low", "Medium",                          |   |
|   | $\rightarrow$ Go to Step 5   |  |   |
| Endpoint of Step 4: Based on existing conservation status | visting conservation status assessments, threats contributing to the risk of extinction of the national population or sub-   | risk of extinction of the                    | national population or sub-                                       |
| nonulation(c) are documented                              | and the contribution of information to the coverity of concernation concern is evaluated. The contribution of information from evicting  | The contribution                             | an of information from ovicting                                   |

population(s) are documented, and their contribution to the severity of conservation concern is evaluated. The contribution of information from existing conservation status assessments to identification of intrinsic risks (Step 5), wild-harvest impacts (Step 6), trade impacts (Step 7), and management measures (Step 8) is documented. Identified scope of conservation concern is particularly relevant to Step 8.

|   |  |   | Information cources used       |
|---|--|---|--------------------------------|
| Key guestions for Step 5  | Kesponses and outcomes   |   | Initiation sources used        |
|   | Selected Intrinsic Biological Characteristics  | Risk severity   | Information Sources Consulted] |
| <ol> <li>5.1. Considering intrinsic biological<br/>characteristics that affect the<br/>potential risk of wild harvest to<br/>species survival, is the severity of<br/>intrinsic biological risk indicated<br/>for each of these factors "Low",<br/>"Medium", "High", or<br/>"Unknown"?</li> </ol> | <ul> <li>Refer to the indicators of risk severity for each characteristic included in the Factor Table for Step 5 in the Guidance document</li> <li>Record the relevant information available and the risk severity indicated for each factor below</li> <li>To support the evaluation of appropriate rigour of existing management measures (Step 8): In the Worksheet for Step 8, Information Evaluation Matrix, Part 1, list or summarize the factors identified as "Low", "Medium", "High", and "Unknown" intrinsic biological risk</li> <li>Go to Key Question 5.2</li> </ul> | acteristic included<br>ment<br>isk severity<br>sxisting<br><b>for Step 8,</b><br>narize the factors<br>wwn" intrinsic |                                |
|   | Plant part harvested and life form of species:   | Low<br>Medium<br>Unknown  |                                |
|   | Geographic distribution:   | Low<br>Medium<br>Unknown  |                                |
|   | National population size and abundance:  | Low<br>Medium<br>Unknown  |                                |
|   | Habitat specificity and vulnerability:   | Low<br>Medium<br>Unknown  |                                |

## WORKSHEET FOR STEP 5. EVALUATE POTENTIAL INTRINSIC BIOLOGICAL RISKS OF WILD HARVEST

|   | Responses and outcomes  |  | Information sources used  |
|---|---|--|---|
| Key questions for Step 5  | Selected Intrinsic Biological Characteristics   | Risk severity  | [Record number or citation from<br>Information Sources Consulted] |
|   | Regeneration:   | Low<br>Medium<br>Unknown                                 |   |
|   | Reproduction:   | Low<br>Medium<br>Unknown                                 |   |
|   | Role of the species in its ecosystem  | Low<br>Medium<br>Unknown                                 |   |
| <ul> <li>5.2. Considering the potential severity of intrinsic biological risk indicated for the selected factors, is the overall severity of risk to species survival from wild harvest "Low", "Medium", "High", or "Unknown"?</li> </ul> | <ul> <li>Record the overall level of severity of intrinsic biological risk indicated by the majority of factors in Key Question 5.1. If there is not a majority of factors in Key Question 5.1. If there is not a majority of factors in Key Question 5.1. If there is not a majority of factors associated with one risk severity level, the precautionary response is to record the highest risk severity level indicated by available information about the intrinsic biological risk factors (e.g. "Precautionary Medium" or "Precautionary High").</li> <li>This response affects the quality of information recommended for Steps 6-8, the overall management rigour required to mitigate (reduce the severity of) the intrinsic biological risks identified (Step 8), and the degree of precaution that should be applied to making the NDF (Step 9).</li> </ul> | Low<br>Medium<br>High<br>Drecautionary<br>Medium<br>High |   |

impacts related to higher risk and unknown intrinsic biological characteristics (Steps 6 and 7), to require greater management rigour for higher severity of risk (Step 8), and to use greater precaution in making NDFs for those species with overall higher intrinsic biological risk (Step 9). Endpoint of Step 5: Ranking of intrinsic biological risk is used to guide Scientific Authorities to seek higher quality information about harvest and trade

| Information sources used | t [Kecord number or citation from<br>Information Sources Consulted] |   |  | ce   |  |  |  |                  |   |   |  |  |  |   |   |   |   |
|--------------------------|---|---|--|--|--|--|--|------------------|---|---|--|--|--|---|---|---|---|
| Responses and outcomes   | Selected Wild Harvest Impact Factors Severity                       | Refer to the indicators of harvest impact for each factor included in<br>the Factor Table for Step 6 in the Guidance document | Record the relevant information available and the impact severity indicated for each factor below. | Where management measures in place are known to mitigate (reduce<br>the severity of) harvest impacts, note these under the relevant impact | <ul> <li>factor.</li> <li>To support the evaluation of appropriate rigour of existing</li> </ul> | management measures (Step 8): In the Worksheet for Step 8,<br>Information Evaluation Matrix Part 1 list or summarize the factors | identified as "Low", "Medium", "High", and "Unknown" harvest | impact severity. | • In the Worksheet for Step 8, Information Evaluation Matrix, Part 2, | list or summarize any information recorded below concerning | management measures in place.<br>→ Go to Key Orrestion 6.2 | Impact of harvest on individual plants | Note any management measures that are known to | ] | Impact of harvest on target populations | INote any management measures that are known to | ] |
|                          | Key questions for Step 6  | 6.1. Considering the actual impacts of wild harvest on species  | survival, is the severity of<br>harvest impact on individual                                       | plants, target populations, the national population, and on  | other species "Low", "Medium",<br>"High", or "Unknown"?  |  |  |                  |   |   |  |  |  |   |   |   |   |

WORKSHEET FOR STEP 6. EVALUATE ACTUAL IMPACTS OF WILD HARVEST

|   | Responses and outcomes   |   | Information sources used  |
|---|--|---|---|
| Key questions for Step 6  | Selected Wild Harvest Impact Factors   | Harvest Impact<br>severity                                | [Record number or citation from<br>Information Sources Consulted] |
|   | Impact of harvest on national population of targeted species   | Low<br>Medium<br>High<br>Unknown                          |   |
|   | [Note any management measures that are known to<br>be reducing or entirely mitigating impacts]   |   |   |
| ·   | Impact on other species (harvest specificity)  | Low<br>Medium<br>High                                     |   |
|   | [Note any management measures that are known to<br>be reducing or entirely mitigating impacts]   | Unknown   |   |
| <ul> <li>6.2. Considering the actual severity of harvest impact indicated for the selected factors, is the indicated overall severity of harvest impact on species survival "Low", "Medium", "High", or "Unknown"?</li> </ul> | <ul> <li>Record the overall severity of harvest impact indicated by the majority of factors in Key Question 6.1. If there is not a majority of factors associated with one harvest impact severity level, the precautionary response is to record the highest impact severity level indicated by the available information (e.g. "Precautionary Medium" or "Precautionary High").</li> <li>This response affects the quality of information recommended for Steps 7 and 8, the overall management rigour required to mitigate (reduce the severity of) the harvest impacts identified (Step 8), and the degree of precaution that should be applied to making the NDF (Step 9).</li> </ul> | Low<br>Medium<br>Unknown<br>Precautionary<br>High<br>High |   |

Endpoint of Step 6: Based on the best available information of recommended quality, Scientific Authorities determine the severity of impact of wild harvest on individual plants, on the harvested populations, the national population, and on other species. An overall ranking of harvest impact is used to guide Scientific Authorities to expect greater management rigour for higher severity of harvest impact (Step 8), and to use greater precaution in making NDFs for those species with overall higher or unknown severity of harvest impact (Step 9)

| Information sources used | [Record number or citation from<br>Information Sources Consulted] |  |  |
|--------------------------|---|--|--|
|                          | Trade Impact<br>severity  |  | Low<br>Medium<br>High<br>Unknown   |
| Responses and outcomes   | Selected Trade Impact Factors                                     | <ul> <li>Refer to the indicators of trade impact for each factor included in the Factor Table for Step 7 in the Guidance document</li> <li>Record the relevant information available and the impact severity indicated for each factor below</li> <li>Where management measures in place are known to mitigate (reduce the severity of) trade impacts, note these under the relevant impact factor.</li> <li>To support the evaluation of appropriate rigour of existing management measures (Step 8): In the Worksheet for Step 8, Information Construction factors identified as "Low", "Medium", "High", and "Unknown" trade impact severity.</li> <li>In the Worksheet for Step 8, Information Evaluation Matrix, Part 1, list or summarize the factors identified as "Low", "Medium", "High", and "Unknown" trade impact severity.</li> <li>In the Worksheet for Step 8, Information Evaluation Matrix, Part 2, list or summarize the factors identified as "Low", "Ist or summarize any information recorded below concerning management measures in place.</li> </ul> | Magnitude and trend of legal trade<br>[Note any management measures that are known to<br>be reducing or entirely mitigating impacts] |
|                          | Key questions for Step 7  | 7.1. Considering the actual impacts<br>of trade on species survival, is<br>the severity of legal and illegal<br>trade impact on national<br>populations of the species<br>concerned "Low", "Medium",<br>"High", or "Unknown"?  |  |

## WORKSHEET FOR STEP 7. EVALUATE ACTUAL IMPACTS OF TRADE

| :   | Responses and outcomes  |   | Information sources used  |
|---|---|---|---|
| Key questions for Step 7  | Selected Trade Impact Factors   | Trade Impact<br>severity  | [Record number or citation from<br>Information Sources Consulted] |
|   | Magnitude of illegal trade  | Low<br>Medium   |   |
|   | [Note any management measures that are known to<br>be reducing or entirely mitigating impacts]  | High<br>Unknown   |   |
| 7.2. Considering the actual severity<br>of trade impact indicated for the<br>selected factors, is the indicated<br>overall severity of trade impact<br>on species survival "Low",<br>"Medium", "High", or<br>"Unknown"? | <ul> <li>Record the overall severity of trade impact indicated by the majority level of impact severity assigned in Key Question 7.1. If there is not a majority of indicators associated with one impact severity level, the precautionary response is to record the highest impact severity indicated by available information (e.g. "Precautionary Medium" or "Precautionary High").</li> <li>This response affects the quality of information recommended for Step 8, the overall management rigour required to mitigate (reduce the severity of) the trade impacts identified (Step 8), and the degree of precaution that should be applied to making the NDF (Step 9).</li> </ul> | Low<br>Medium<br>High<br>Duknown<br>Precautionary<br>High<br>High |   |

Endpoint of Step 7: Ranking of trade impact is used to guide Scientific Authorities to require greater management rigour for higher severity of impacts (Step 8), and to use greater precaution in making NDFs for those species with overall higher or unknown severity of trade impact (Step 9).

| Information sources used<br>[Record number or citation from<br>Information Sources Consulted] |  |   |
|---|--|---|
| Responses and outcomes  | <ul> <li>No information sources for management measures were found.</li> <li>Information sources for management measures are listed in the column to the right.</li> <li>Using the information evaluation matrix for Step 8 (see below):</li> <li>Part 1: Transfer summary information about conservation concerns, intrinsic biological risks, harvest impacts, and trade impacts identified in Steps 4-7. It is not necessary to duplicate detailed information, but helpful to highlight the relevant information from the previous steps in this Guidance and its location in the worksheets for Steps 4-7.</li> <li>Part 2: Referring to the Factor Table for Step 8 in the Guidance document, record summary information about the existing management measures relevant to the severity of conservation concerns, intrinsic biological risks, harvest impacts, and trade impacts identified in Steps 4-7.</li> <li>→Go to Key Question 8.2</li> </ul> | Using the <i>information evaluation matrix for Step 8</i> (see below):<br><i>Part 3</i> : Taking into account the conditions for appropriate management rigour<br>defined in the Guidance Notes for Key Question 8.3, compare the conservation<br>concerns, intrinsic biological risks, harvest impacts, and trade impacts identified in<br><i>Part 1</i> of <i>the Information Evaluation Matrix for Step 8</i> with the associated rigour of<br>management measures in place identified in <i>Part 2</i> of <i>the Information Evaluation<br/>Matrix for Step 8</i> .<br>Indicate whether management measures in place are appropriately rigorous to<br>reduce the severity of concern, risk, and impact, based on the conditions defined for |
| Key Questions for Step 8  | 8.1. Considering the<br>characteristics of<br>management measures in<br>place related to<br>conservation concerns,<br>intrinsic biological risks,<br>harvest impacts, and<br>trade impacts, is the level<br>of rigour "Minimal",<br>"Moderate", or<br>"Intense"?   | 8.2. Do existing management<br>measures adequately<br>mitigate (reduce the<br>severity of) the<br>conservation concerns,<br>intrinsic biological risks,<br>harvest impacts and trade<br>impacts identified for the<br>populations and sub-<br>populations of the species<br>concerned affected by the   |

## WORKSHEET FOR STEP 8. EVALUATE APPROPRIATE RIGOUR OF EXISTING MANAGEMENT MEASURES

| Key Questions for Step 8       Responses and outcomes         proposed trade?       appropriate management rigour in the Guidance for Step 8:         a) Management measures in place address the type and geographic scope identified concerns, risks, and impacts.         b) Management measures in place have at minimum the appropriate level or required to reduce the severity of identified concerns, risks, and impacts.         c) There is evidence that the existing management measures are effectively implemented to mitigate (reduce the severity of) the identified concerns, risks, and impacts.         d) Management measures in place are sufficiently precautionary to address und impacts.         d) Management measures in place are sufficiently precautionary to address und impacts.         d) Management measures in place are sufficiently precautionary to address und impacts.         d) Management measures in place are sufficiently precautionary to address unknown concerns, risks, and impacts.         d) Management measures in place are sufficiently precautionary to address unknown concerns, risks, and impacts.  | Responses and outcomes         [Record number or citation from           nent rigour in the Guidance for Step 8:         Information Sources Consulted]           nsures in place address the type and geographic scope of s, risks, and impacts.         Information Sources Consulted] |
|--|--|
| appropriate managen<br>a) Management mee<br>identified concern<br>b) Management mee<br>required to reduce<br>c) There is evidence<br>implemented to m<br>and impacts.<br>d) Management mee<br>unknown concern<br>Identify and record go  | nent rigour in the <b>Guidance</b> for Step 8:<br>sures in place address the type and geographic scope of<br>s, risks, and impacts.<br>sures in place have at minimum the appropriate level of rigour  |
| appropriate managen<br>a) Management mee<br>identified concern<br>b) Management mee<br>required to reduce<br>c) There is evidence<br>implemented to m<br>and impacts.<br>d) Management mee<br>unknown concern<br>Identify and record go  | nent rigour in the <b>Guidance</b> for Step 8:<br>Isures in place address the type and geographic scope of<br>s, risks, and impacts.<br>Isures in place have at minimum the appropriate level of rigour  |
| <ul> <li>a) Management measures in place address identified concerns, risks, and impacts.</li> <li>b) Management measures in place have at required to reduce the severity of identifies</li> <li>c) There is evidence that the existing management implemented to mitigate (reduce the severated implemented to mitigate (reduce the severated impacts.</li> <li>d) Management measures in place are sufficuent to concerns, risks, and impacts.</li> </ul>   | sures in place address the type and geographic scope of<br>s, risks, and impacts.<br>sures in place have at minimum the appropriate level of rigour  |
| <ul> <li>b) Management measures in place have at required to reduce the severity of identifies</li> <li>c) There is evidence that the existing managemented to mitigate (reduce the severated implemented to mitigate (reduce the severated to mitigate (reduce to mitigate (reduc</li></ul> | sures in place have at minimum the appropriate level of rigour   |
| <ul> <li>c) There is evidence that the existing managemented to mitigate (reduce the several implemented to mitigate (reduce the severand impacts.</li> <li>d) Management measures in place are suffiurneed to mitigate (reduce the several indocerne) and impacts.</li> </ul>   |  |
| d) Management measures in place are suffi<br>unknown concerns, risks, and impacts.<br>Identify and record gaps between manageme<br>Make on overall indoement taking the <b>Guid</b>  | There is evidence that the existing management measures are effectively<br>mplemented to mitigate (reduce the severity of) the identified concerns, risks<br>and impacts.  |
| Identify and record gaps between management taking the <b>Guida</b>  | d) Management measures in place are sufficiently precautionary to address<br>unknown concerns, risks, and impacts.   |
| Make an overall indrement taking the <b>Guida</b>  | ldentify and record gaps between management measures required and in place.  |
|  | Make an overall judgement taking the <b>Guidance</b> into consideration.   |
| $\rightarrow$ Go to Step 9.8   |  |

Endpoint of Step 8: Based on available information, Scientific Authorities identify the level of rigour of management measures in place for the target species and populations, and evaluate whether these are appropriate and effective to mitigate (reduce the severity of) the severity of conservation concerns, intrinsic biological risks, harvest impacts, and trade impacts identified in Steps 4-7.

| Previous Steps in                                    | Part 1.  | Information Evaluation Matrix for Step 8, Key Question 8.1<br>Part 1. Severity of Conservation Concern, Intrinsic Risk, Harvest and Trade Impact  | k for Step 8, Key Question 8.1<br>, Intrinsic Risk, Harvest and Trade   | e Impact   |
|--|--|---|---|--|
| Guidance   | Гом  | Medium  | High  | Unknown  |
| Conservation<br>concern<br>(Worksheet for<br>Step 4) | <ul> <li>(From Key Question 4.2)</li> <li>Not threatened; there are no known threats</li> <li>Not threatened; threats</li> </ul> | [From Key Question 4.2, list or summarize conservation       [From Key Question 4.2, list or summarize conservation         summarize conservation       summarize conservation         factors identified as "medium"       factors identified as "high"         concern and the scope of       concern and the scope of | [From Key Question 4.2, list or<br>summarize conservation<br>factors identified as "high"<br>concern and the scope of | <ul> <li>No assessments exist</li> <li>(From Key Question 4.1)</li> <li>Existing assessments do</li> <li>not include the relevant</li> </ul> |

| Previous Steps in   | Part 1. 9   | Information Evaluation Matrix for Step 8, Key Question 8.1<br>Part 1. Severity of Conservation Concern, Intrinsic Risk, Harvest and Trade Impact | k for Step 8, Key Question 8.1<br>, Intrinsic Risk, Harvest and Trade                                      | e Impact   |
|---|---|--|--|--|
| Guidance  | Low   | Medium   | High   | Unknown  |
|   | are known but appropriate<br>management is in place<br>[List or summarize any known<br>threats that qualify as "low"<br>and the scope of identified<br>threats] | identified threats]  | identified threats]  | national or sub-national<br>populations of the species<br>(From Key Question 4.1)<br>Existing assessments are<br>data deficient, or the<br>severity of threat is<br>unspecified (From Key<br>Question 4.2) |
| Intrinsic biological<br>risk<br>(Worksheet for<br>Step 5) | [From Key Question 5.1, list or<br>summarize intrinsic biological<br>factors identified as "Low" risk]  | [From Key Question 5.1, list or<br>summarize intrinsic biological<br>factors identified as "Medium"<br>risk]                                     | [From Key Question 5.1, list or<br>summarize intrinsic biological<br>factors identified as "High"<br>risk] | [From Key Question 5.1, list or<br>summarize intrinsic biological<br>factors identified as<br>"Unknown" risk]  |
| Harvest impact<br>(Worksheet for<br>Step 6)               | [From Key Question 6.1, list or<br>summarize harvest factors<br>identified as "Low" harvest<br>impact]  | [From Key Question 6.1, list or<br>summarize harvest factors<br>identified as "Medium" harvest<br>impact]  | [From Key Question 6.1, list or<br>summarize harvest factors<br>identified as "High" harvest<br>impact]    | [From Key Question 6.1, list or<br>summarize harvest factors<br>identified as "Unknown"<br>harvest impact]   |
| Trade impact<br>(Worksheet for<br>Step 7)                 | [From Key Question 7.1, list or<br>summarize trade factors<br>identified as "low" trade<br>impact]  | [From Key Question 7.1, list or<br>summarize trade factors<br>identified as "medium" trade<br>impact]  | [From Key Question 7.1, list or<br>summarize trade factors<br>identified as "high" trade<br>impact]        | [From Key Question 7.1, list or<br>summarize trade factors<br>identified as "unknown" trade<br>impact]   |

| Management  |  | Information Evaluation Matrix for Step 8, Key Question 8.1<br>Part 2. Management Measures in Place   | <pre>&lt; for Step 8, Key Question 8.1 t Measures in Place</pre>  |
|---|--|--|---|
| Measures  | Minimal or Uncertain   | Moderate   | Intense   |
| Type and rigour of<br>management<br>measures in place<br>(Step 8) | [From sources indicated in<br>response to Key Question 8.1,<br>list or summarize management<br>measures identified that<br>correspond to "minimal" or<br>"uncertain" rigour indicated in<br>Factor Table for Step 8 in the<br>Guidance document] | [From sources indicated in<br>response to Key Question 8.1,<br>list or summarize management<br>measures identified that<br>correspond to "moderate"<br>rigour indicated in Factor Table<br>for Step 8 in the Guidance<br>document] | [From sources indicated in response to Key Question 8.1, list or<br>summarize management measures identified that correspond to<br>"intense" rigour indicated in Factor Table for Step 8 in the<br>Guidance document] |
| Reconnee to Kav   | Dart 2 Evaluation of Annronriat  | Information Evaluation Matrix for Step 8<br>te Management Bigour to Mitigate (reduce the severit   | Information Evaluation Matrix for Step 8<br>Dart 3 Evaluation of Ammonriate Management Pignur to Mitigate (reduce the coverity of) Identified Concerns. Bicks, and Imnacts  |
| Question 8.2  |  | Medium   | High or Unknown   |
|   |  | INIOGERATE   | Intense   |
|   | <ul> <li>Not relevant (no "Low"<br/>severity concerns,<br/>risks, or impacts were<br/>identified)</li> </ul>   | Not relevant (no<br>"Medium" severity<br>concerns, risks, or<br>impacts were<br>identified)  | <ul> <li>Not relevant (no "High" severity concerns, risks, or<br/>impacts were identified)</li> </ul>   |
| Management<br>measures are<br>appropriate                         | <ul> <li>Management measures in<br/>place address the type and<br/>geographic scope of<br/>identified concerns, risks,</li> </ul>  | <ul> <li>Management measures in<br/>place address the type and<br/>geographic scope of<br/>identified concerns, risks,</li> </ul>  | <ul> <li>a) Management measures in place address the type and geographic scope of identified concerns, risks, and impacts</li> <li>Yes</li> <li>No or Uncertain</li> </ul>  |
|   | and impacts<br>Ves<br>No or Uncertain  | and impacts<br>Yes<br>No or Uncertain  | b) Management measures in place have at minimum the<br>appropriate level of rigour required to reduce the severity of<br>identified concerns, risks, and impacts  |

|                 |                                   |                               | on Matrix for Step 8   |
|-----------------|-----------------------------------|-------------------------------|--|
| Response to Key | Part 3. Evaluation of Appropriate |                               | Management Rigour to Mitigate (reduce the severity of) Identified Concerns, Risks, and Impacts |
| Question 8.2    | Low                               | Medium                        | High or Unknown  |
|                 | Minimal or Uncertain              | Moderate                      | Intense  |
|                 | b) Management measures in         | b) Management measures in     | □ Yes  |
|                 | place have at minimum             | place have at minimum         | No or Uncertain  |
|                 | the appropriate level of          | the appropriate level of      | c) There is evidence that the existing management measures                                     |
|                 | rigour required to reduce         | rigour required to reduce     | are effectively implemented to mitigate (reduce the severity                                   |
|                 | the severity of identified        | the severity of identified    | of) the identified concerns, risks and impacts   |
|                 | concerns, risks, and              | concerns, risks, and          | □ Yes  |
|                 | impacts                           | impacts                       | No or Uncertain  |
|                 | □ Yes                             | □ Yes                         |  |
|                 | No or Uncertain                   | No or Uncertain               | <ul><li>d) Management measures in place are sufficiently</li></ul>                             |
|                 |                                   |                               | precautionary to address unknown concerns, risks, and  |
|                 |                                   | c) There is evidence that the | impacts  |
|                 | c) There is evidence that the     | existing management           | □ Yes  |
|                 | existing management               | measures are effectively      | □ No or Uncertain  |
|                 | measures are effectively          | implemented to mitigate       |  |
|                 | implemented to mitigate           | (reduce the severity of) the  | Record management gaps and other comments:   |
|                 | (reduce the severity of) the      | identified concerns, risks    |  |
|                 | identified concerns, risks        | and impacts                   |  |
|                 | and impacts                       | Yes                           |  |
|                 | □ Yes                             | No or Uncertain               |  |
|                 | No or Uncertain                   |                               |  |
|                 |                                   | Record management gaps and    |  |
|                 | Record management gaps and        | other comments:               |  |
|                 | other comments:                   |                               |  |
|                 |                                   |                               |  |
|                 |                                   |                               |  |

## WORKSHEET FOR STEP 9: NON-DETRIMENT FINDING AND RELATED ADVICE

Possible Outcomes of the NDF process based on this Guidance are listed in in this worksheet. Each export permit application should have just one of the following outcomes. The Worksheet, together with more detailed information in the relevant Worksheets for previous steps, may be useful as a summary report of the NDF results and related advice to the CITES Management Authority.

| NDF Results and Related Advice | <ul> <li>Negative NDF (supported by this Guidance)</li> <li>Positive NDF</li> <li>Other: e.g., Negative NDF pending referral to the Management Authority</li> <li>Justification for the advice of Scientific Authority:</li> <li>[Summary, or refer to Worksheet 1, Key Question 1.1]</li> </ul> | Specific management procedures, precautions, other actions that need to be undertaken to ensure the survival of the species:                       | <ul> <li>Negative decision (deny export permit) (supported by this Guidance)</li> <li>Positive decision (approve export permit)</li> <li>Dother: e.g., Negative decision pending referral to the Management Authority to investigate or to the responsible authority for enforcement</li> <li>Justification for advice of Scientific Authority:</li> <li>[Summary, or refer to Worksheet 2, Key Question 2.2]</li> </ul> |
|--------------------------------|--|--|--|
| Outcome of NDF Process         | 9.1. The outcome of Step 1, Key<br>Question 1.1 is:<br>Identification of the<br>specimen(s) is not clear, and<br>concerns about taxonomic<br>identification are not easily   | resolved by the Scientific<br>Authority or referral to the<br>Management Authority the<br>Nomenclature Specialist of<br>the CITES Plants Committee | 9.2. The outcome of Step 2, Key<br>Question 2.2 is: <i>Export of</i><br><i>artificially propagated</i><br><i>specimens of this species is</i><br><i>not permitted by national or</i><br><i>relevant sub-national</i><br><i>legislation</i>   |

| Outcome of NDF Process   | NDF Results and Related Advice   |
|--|--|
|  | Specific management procedures, precautions, other actions that need to be undertaken to ensure the survival of the species:                               |
| 9.3. The outcome of Step 2, Key<br>Question 2.3 is: <i>Specimens</i><br><i>covered by the export permit</i><br><i>application clearly meet all</i><br><i>requirements for artificial</i> | <ul> <li>Negative decision (deny export permit)</li> <li>Positive decision (approve export permit) (supported by this Guidance)</li> <li>Other:</li> </ul> |
| propagation according to<br>Res. Conf. 11.11 (Rev. CoP15)  | Justification for advice of Scientific Authority:<br>[Summary, or refer to Worksheet 2, Key Question 2.3]  |
|  | Specific management procedures, precautions, other actions that need to be undertaken to ensure the survival of the species:                               |
| 9.4. The outcome of Step 2, Key<br>Question 2.2 is: <i>There are</i>   | <ul> <li>Negative NDF (supported by this Guidance)</li> <li>Positive NDF</li> </ul>  |
| concerns about compliance<br>of the specimens with CITES<br>reauirements for artificial  | Other: e.g., Negative NDF pending referral to the Management Authority to investigate or to the responsible<br>authority for enforcement                   |
| propagation that cannot be<br>resolved by Scientific<br>Authority by undertaking a   | Justification for advice of Scientific Authority:<br>[Summary, or refer to Worksheet 2, Key Question 2.4]  |
| detailed NDF   | Specific management procedures, precautions, other actions that need to be undertaken to ensure the survival of the species:                               |
|  |  |

| Outcome of NDF Process  | NDF Results and Related Advice  |
|---|---|
| 9.5. The outcome of Step 3, Key<br>Question 3.1 is: <i>Export of</i><br>wild-harvested specimens of<br>this species is not permitted<br>by national or relevant sub-<br>national legislation or<br>regulation       | <ul> <li>Negative decision (deny export permit) (supported by this Guidance)</li> <li>Positive decision (approve export permit)</li> <li>Positive decision (approve export permit)</li> <li>Other: e.g., Negative decision pending referral to the Management Authority to investigate or to the responsible authority for enforcement</li> <li>Justification for advice of Scientific Authority:</li> <li><i>[Summary, or refer to Worksheet 3, Key Question 3.1]</i></li> <li>Specific management procedures, precautions, other actions that need to be undertaken to ensure the survival of the species:</li> </ul> |
| 9.6. The outcome of Step 3, Key<br>Question 3.2 is: <i>The</i><br><i>specimen is not covered by</i><br><i>CITES Appendix II</i>   | <ul> <li>CITES Export permit not required (supported by this Guidance)</li> <li>Other:</li> <li>Ustification for advice of Scientific Authority:</li> <li><i>Justification for refer to Worksheet 3, Key Question 3.2</i>]</li> <li>Specific management procedures, precautions, other actions that need to be undertaken to ensure the survival of the species:</li> </ul>   |
| 9.7. The outcome of Step 3, Key<br>Question 3.4 is: <i>Evidence</i><br><i>used for a previous NDF is</i><br><i>still valid and sufficient to</i><br><i>evaluate the current export</i><br><i>permit application</i> | <ul> <li>Positive NDF, proposed export is within the limits defined by the previous NDF</li> <li>Negative NDF, proposed export is not within the limits defined by the previous NDF</li> <li>Other:</li> <li>Justification for advice of Scientific Authority:</li> <li>[Summary, or refer to Worksheet 3, Key Question 3.4]</li> </ul>   |

| Outcome of NDF Process   | NDF Results and Related Advice  |
|--|---|
|  | Specific management procedures, precautions, other actions that need to be undertaken to ensure the survival of the species:  |
| 9.8. Step 8, Key Question 8.2 is:<br>Do existing management<br>measures adequately<br>mitigate (reduce the severity<br>of) conservation concerns,<br>intrinsic biological risks,<br>harvest impacts, and trade<br>impacts identified for the<br>populations and sub-<br>populations of the species<br>concerned affected by the<br>proposed trade? | <ul> <li>Positive NDF if the evidence indicates "Yes" or "Yes, with specific conditions"</li> <li>Negative NDF if the evidence indicates "No or Uncertain"</li> <li>Negative NDF if the evidence indicates "No or Uncertain"</li> <li>Other: e.g., Negative NDF pending additional information required to evaluate conservation concerns, intrinsic biological risks, harvest impacts, trade impacts, or management rigour</li> <li>Justification for advice of Scientific Authority:</li> <li>Justification for advice of Scientific Authority:</li> <li>Justification for advice of Scientific Authority:</li> <li>Specific management procedures, precautions, other actions that need to be undertaken to ensure the survival of the species:</li> </ul> |
| <b>Endpoint of Step 9</b> : Scientific Authorities make scien<br>of specimens, guided by the outcome of Steps 1-8 of<br>are appropriate and effective to mitigate (reduce the<br>and trade impacts. If there is insufficient information   | <b>Endpoint of Step 9</b> : Scientific Authorities make science-based positive or negative NDFs, or other relevant decisions concerning the proposed export of specimens, guided by the outcome of Steps 1-8 of this Guidance. NDFs are justified by evaluating whether the existing management procedures are appropriate and effective to mitigate (reduce the severity of) the identified conservation concerns, intrinsic biological risks, wild harvest impacts, and trade impacts. If there is insufficient information to enable the Scientific Authority to determine with confidence that the proposed trade will not  |

and trade impacts. If there is insufficient information to enable the Scientific Authority to determine with confidence that the proposed trade will not be detrimental to the survival of the population or species, the precautionary approach supports a negative NDF. Quality of information gathered and evaluated (and the associated time and effort of the Scientific Authority) to support the NDF and related advice is

appropriate to the severity of conservation concerns, intrinsic biological risks, harvest impacts, and trade impacts identified.

In accordance with *Res. Conf. 10.3*, Scientific Authorities may define any permit adjustments, qualification, precautions, or information gaps that should be communicated to the CITES Management Authority.